

# 2018 NODE.JS USER STUDY DETAILED REPORT OF FINDINGS

May 2018

THELINUXFOUNDATION



Node.js is emerging as a universal development framework for digital transformation with a broad diversity of applications.

With nearly 10 million Node.js users, three in four users are planning to increase their use of Node.js in the next 12 months. Node users continue to report positive business impact, including improving developer productivity and satisfaction and lowering cost.

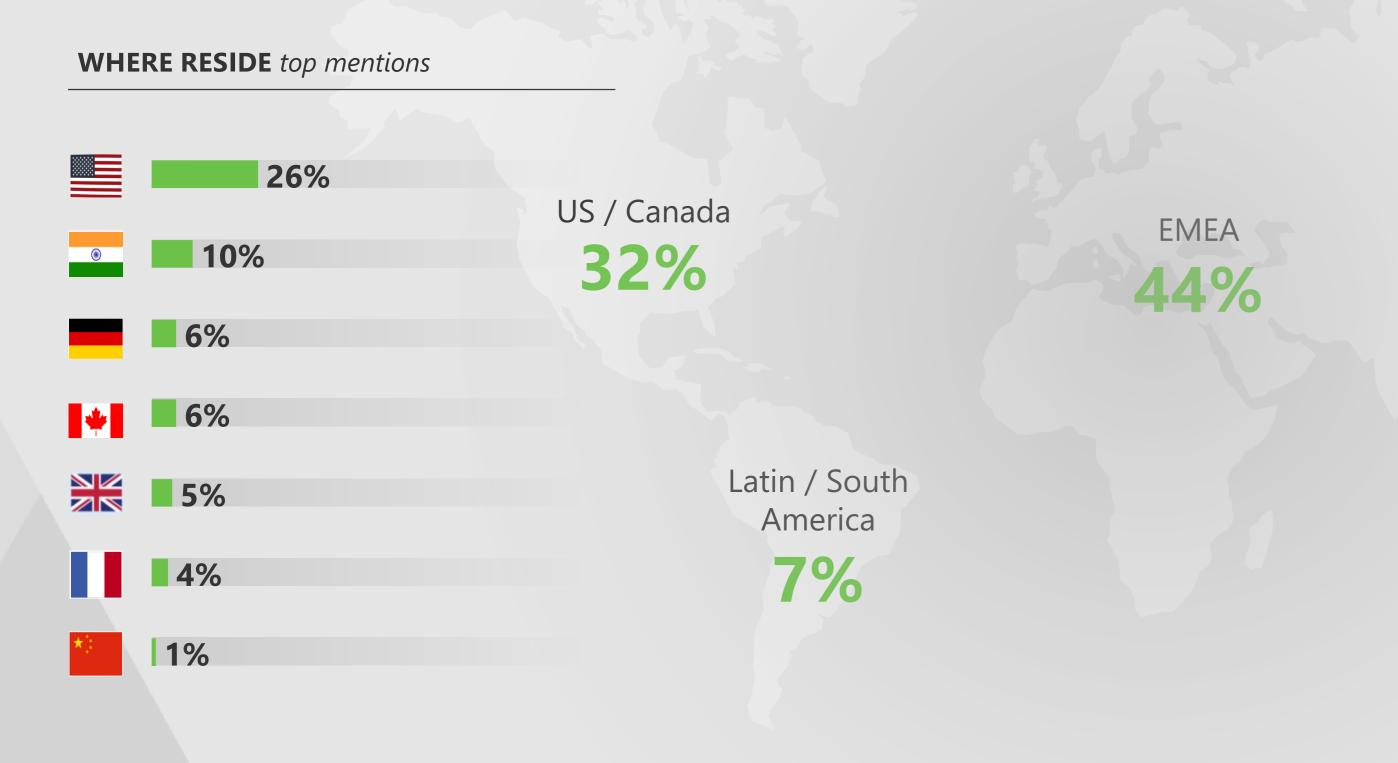
# Major highlights

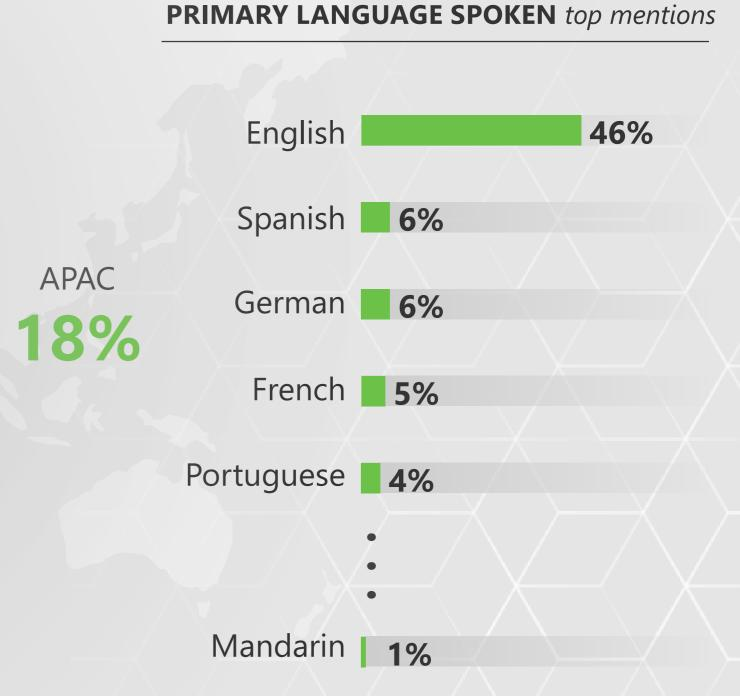
- 1. Node.js is continuing to have a positive impact on users particularly around developer productivity and satisfaction; when asked to describe Node.js, respondents use mostly positive terms like "fast", "easy", "awesome", "powerful", "flexible" and even "fun".
- 2. The coming year will likely see continued growth for Node.js. Most users expect to increase their usage, particularly in Latin America and EMEA.
- 3. A differentiated strategy by region may be called for given Node's global presence and the varying needs and approaches by region. Among other things, there are key differences in business profile, deployment locations, language & resource usage, priorities (e.g., around package managers or LTS), educational needs and experiences, all of which may call for different approaches worldwide.
- 4. It is becoming increasingly important to users to manage different packages for multiple environments but having access to multiple registries is not particularly important outside Latin America. npm is by far the most widely used package manager, but Yarn is gaining in popularity in many segments.
- 5. Recent improvements around education have registered with users as evidenced by improved scores for ease of learning Node.js, and for the availability and quality of resources. But more could be done, particularly in meeting the needs of some segments (APAC, EMEA and new users) and in some topic areas (Managing Node.js in Production and Node.js and Security).



# International presence

Collectively, respondents span **100+** countries and speak at least **60** languages Fewer than half consider English their primary language





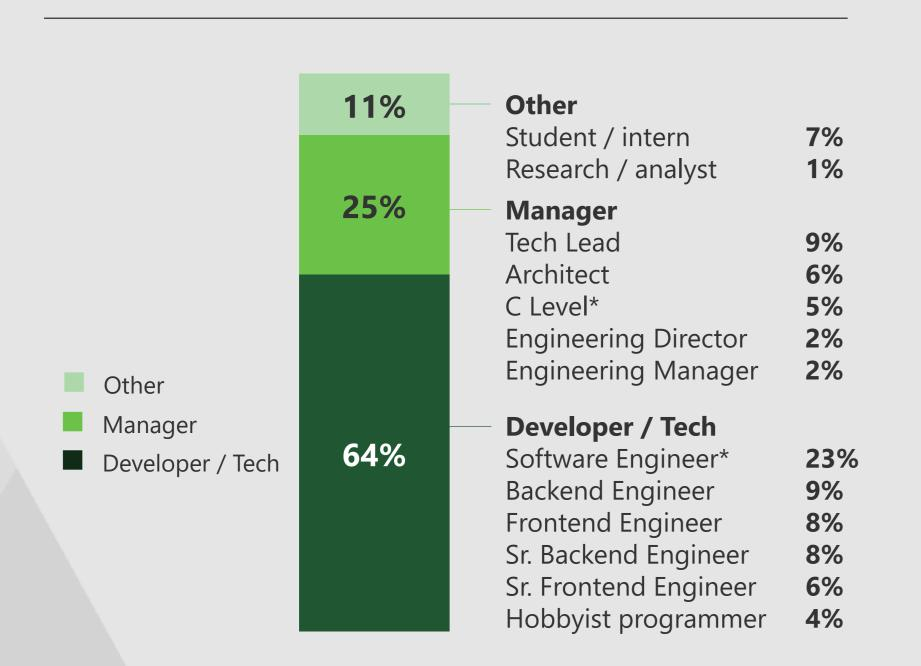


# Professional profile

Typical respondent is a developer in a small (<100 employees) firm, with 5 years professional experience

Although many have 10+ years total development experience, respondents are somewhat less experienced overall in this wave

### **PROFESSIONAL TITLE**



### **DEMOGRAPHICS**

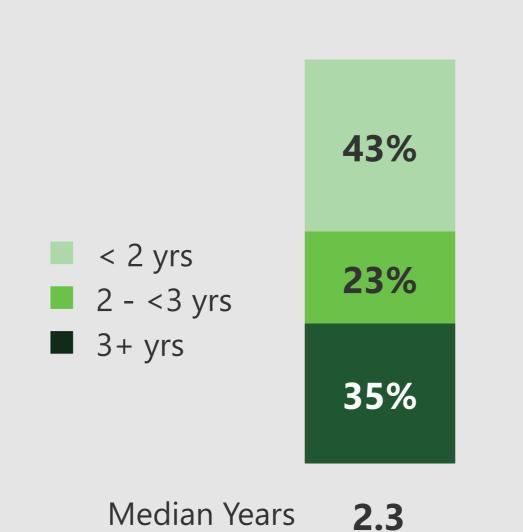




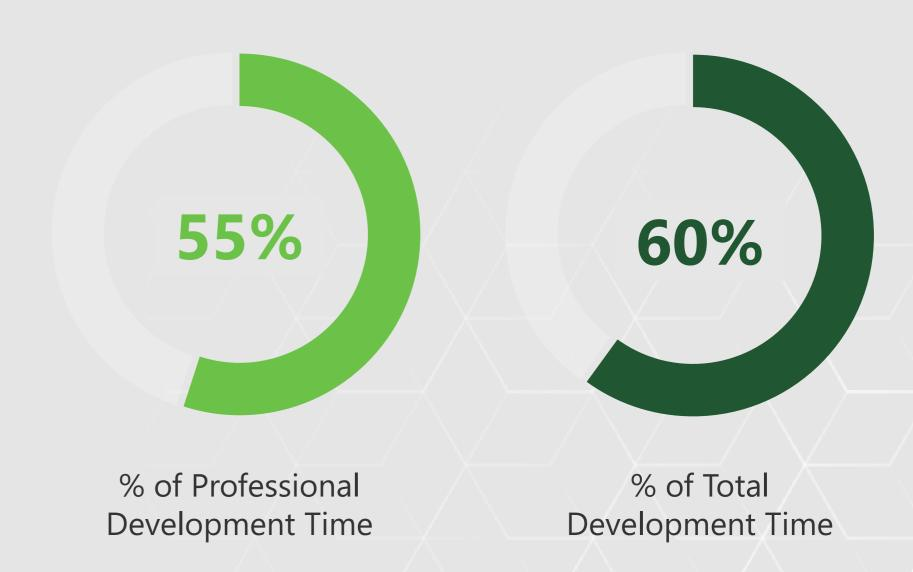
The typical respondent has been using Node.js for just over 2 years, and spends more than half of their development time with Node.js

# Experience with Node.js





## % OF TIME SPENT USING NODE.JS medians



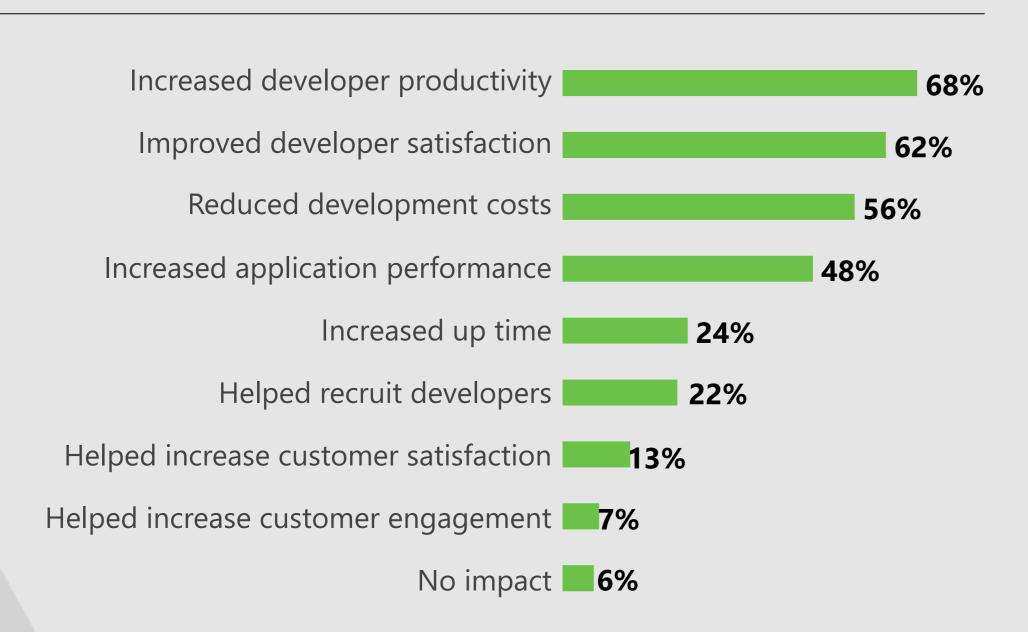


### NODE.JS IMPACT & GETTING INVOLVED

# Business impact

- As last year, many users say that Node.js has had a positive impact on their business chiefly through increased developer productivity and satisfaction
- Reduced development costs and increased application performance are also important outcomes tied to Node.js
- Perhaps not surprisingly, longer-tenured users are far more likely than novices to report an impact from Node.js

### **HOW NODE.JS HAS IMPACTED YOUR BUSINESS**



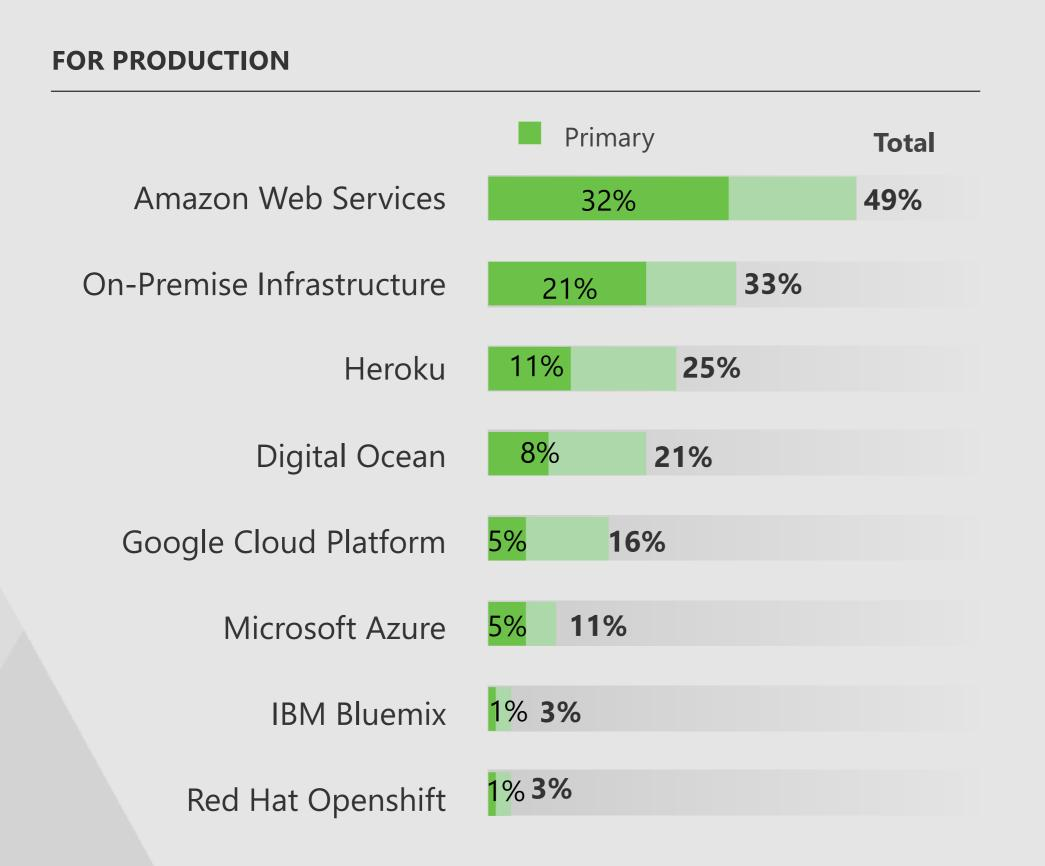
# **IMPACT BY YEARS USING NODE.JS** top impacts

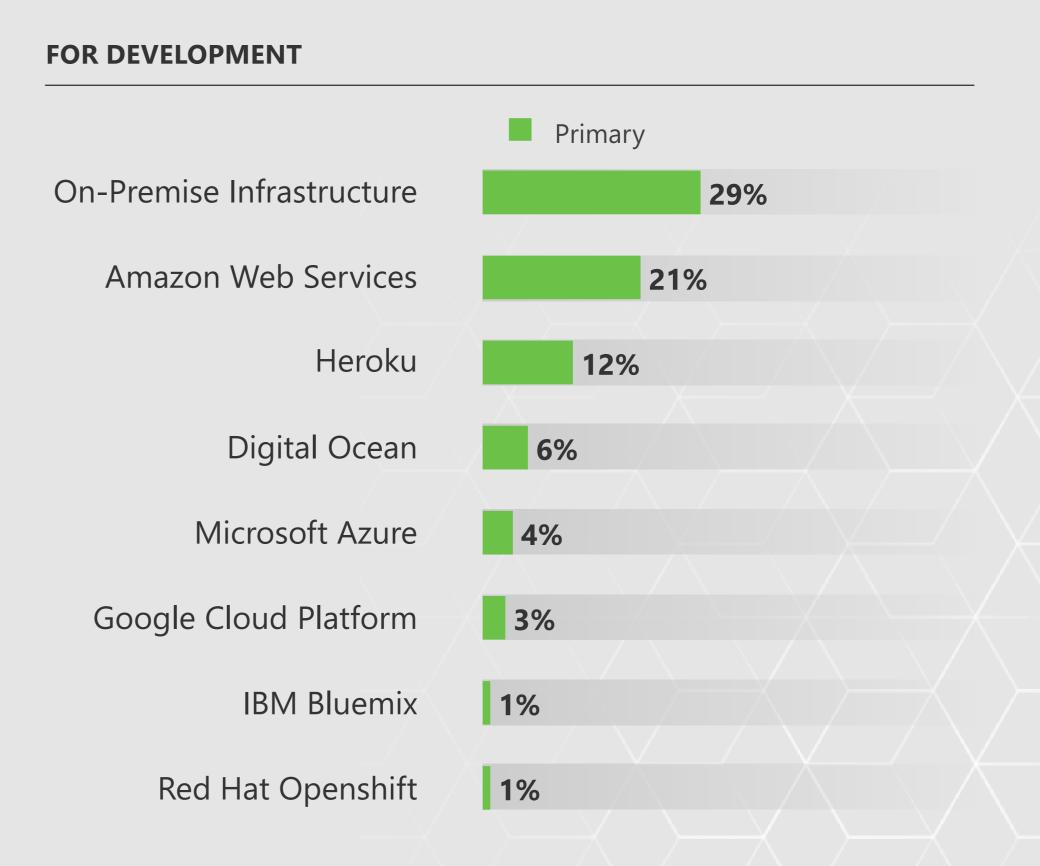
< 2 yr	s 2+ yrs
Increased developer productivity 58%	74%
Improved developer satisfaction 51	68
Reduced development costs 45	62
Increased application performance 42	51
Increased uptime 19	27
Helped recruit developers 15	27
No impact 9	4



# Where code is deployed

AWS is the primary place where respondents deploy code for production, and it seems to be growing for use in development On-Premise infrastructure is also widely used, but has dropped for use in production since last year







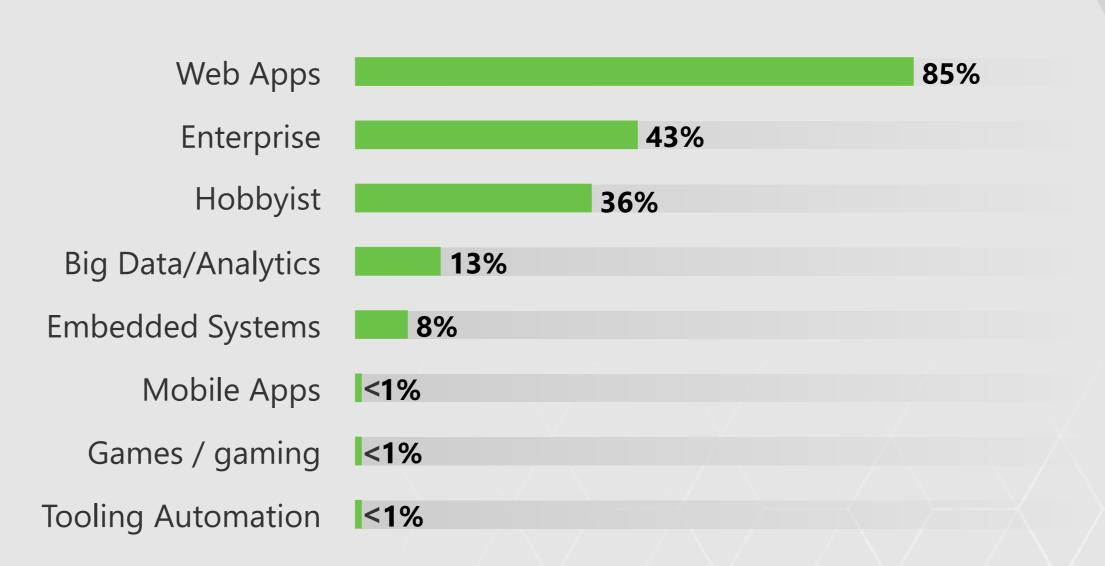
# Types of development work

Majority are spending time developing web apps, particularly in full stack or front-end positions

A notable minority also engage in enterprise and/or hobbyist work

Those outside the traditional development areas are more likely to be working on embedded systems

### **TYPES OF DEVELOPMENT WORK SPEND TIME ON** top mentions



# **TYPE OF WORK** by primary development focus

	Back-End	Full Stack	Front-End	Other
Web Apps	82%	92%	89%	66%
Enterprise	47	43	35	40
Hobbyist	32	41	35	37
Big Data/Analytics	13	14	7	13
Embedded Systems	8	7	3	19
Hobbyist ONLY	2	2	3	10



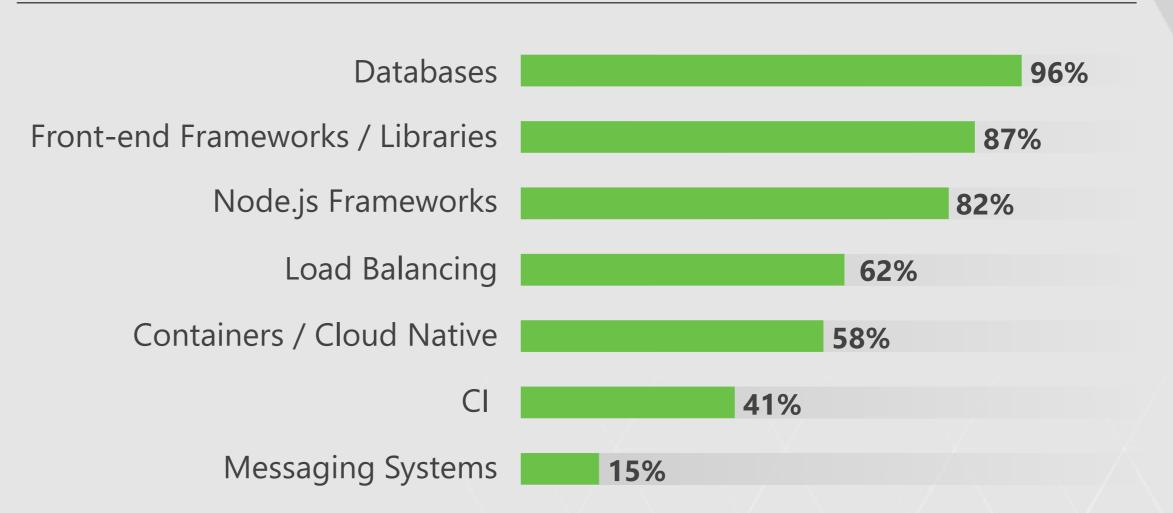
# Tools / technologies used

A range of tools are used with Node.js, primarily: databases, libraries, and Node.js frameworks

Back-End and Full Stack developers most likely to use a range of tools

Messaging systems and CI are less commonly used than other tools – and usage has dropped since last year

# **TYPES OF TOOLS / TECHNOLOGIES USED WITH NODE.JS** in past 12 months



**TYPES OF TOOLS** by Primary Development Focus

Back-End	Full Stack	Front-End	Other
98%	97%	89%	92%
83	93	94	69
84	90	67	59
65	68	48	44
62	61	48	45
40	45	40	27
21	15	4	12
	98% 83 84 65 62 40	98%       97%         83       93         84       90         65       68         62       61         40       45	98%       97%       89%         83       93       94         84       90       67         65       68       48         62       61       48         40       45       40

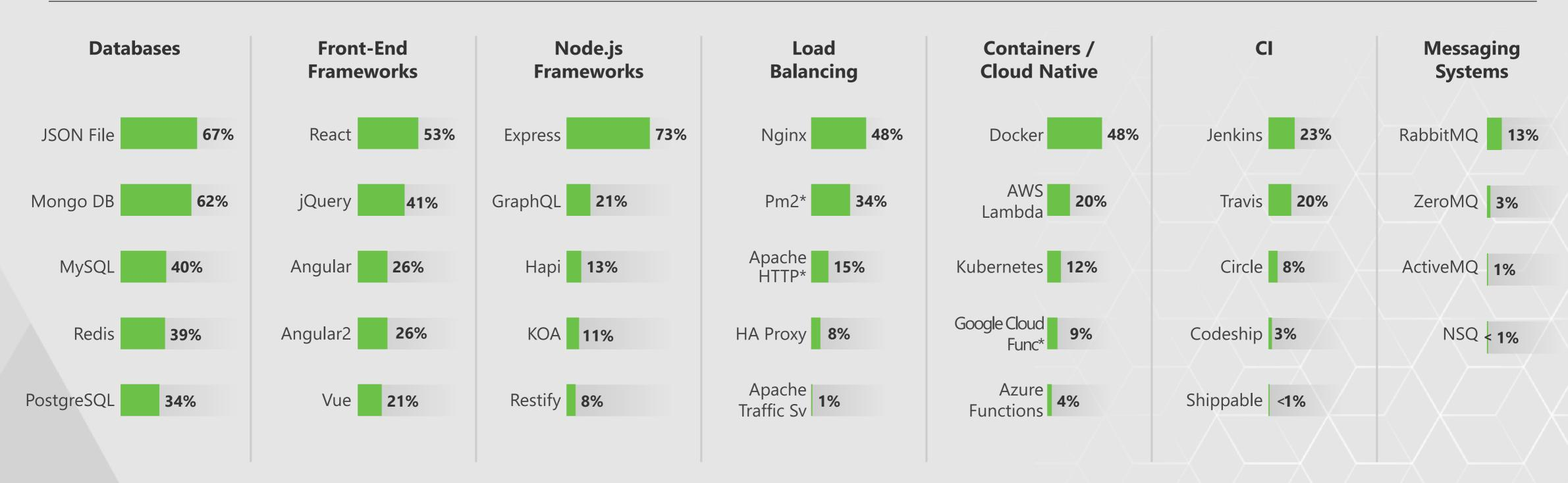


# Tools / technologies used

A range of tools are used, though one or two tools dominate within each category

Usage of many tools has dropped while some have increased, including Angular 2, Vue, GraphQL, Docker and Kubernetes

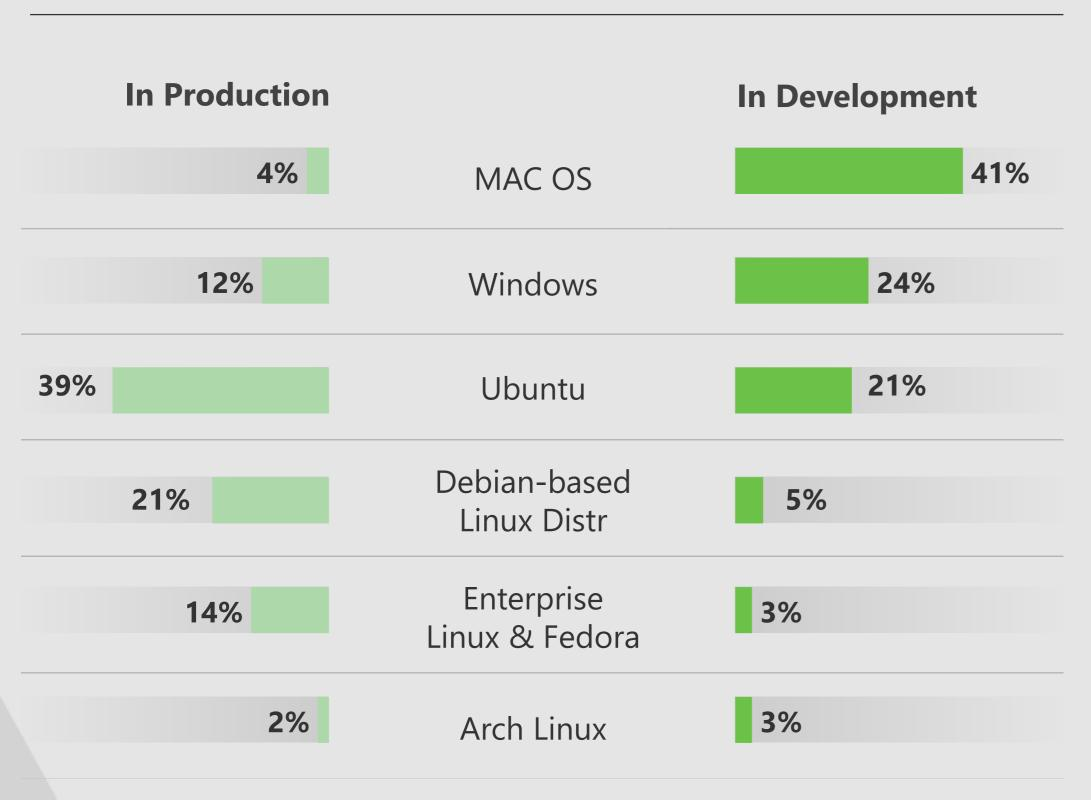
### **SPECIFIC TOOLS / TECHNOLOGIES USED** in past 12 months





# Primary OS / Distro

# **PRIMARY OS / DISTRO USED** top mentions



Ubuntu is the primary OS / Distro used in production, while MAC OS is primary in development

Use of Windows – in both production and development – has increased since last year, particularly in US/CA, EMEA and in smaller companies (among other segments).



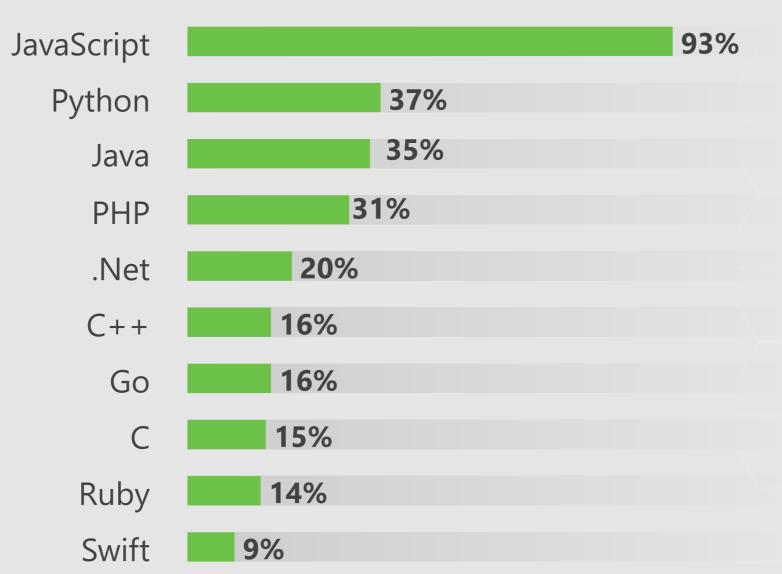
### LANGUAGES USED

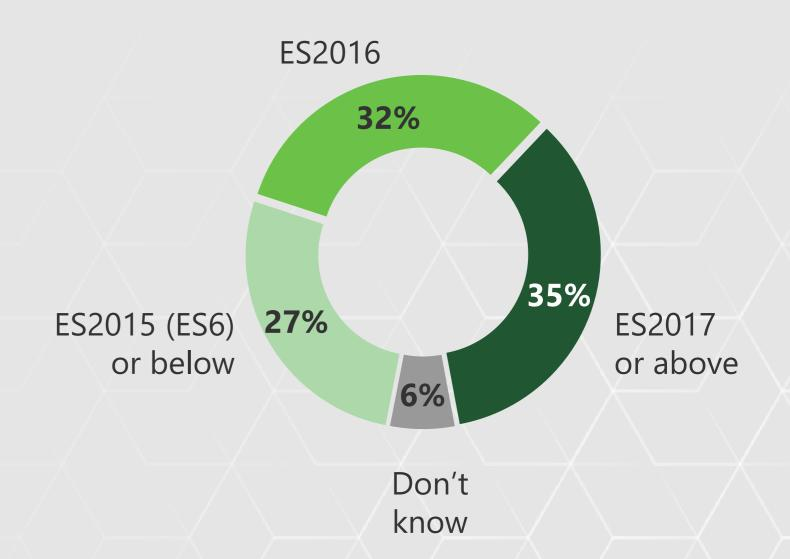
3 other languages are usedon average besides Node.js– typically JavaScript andthen Python, Java or PHP

More than a third are using ES2017 or above

# Languages used







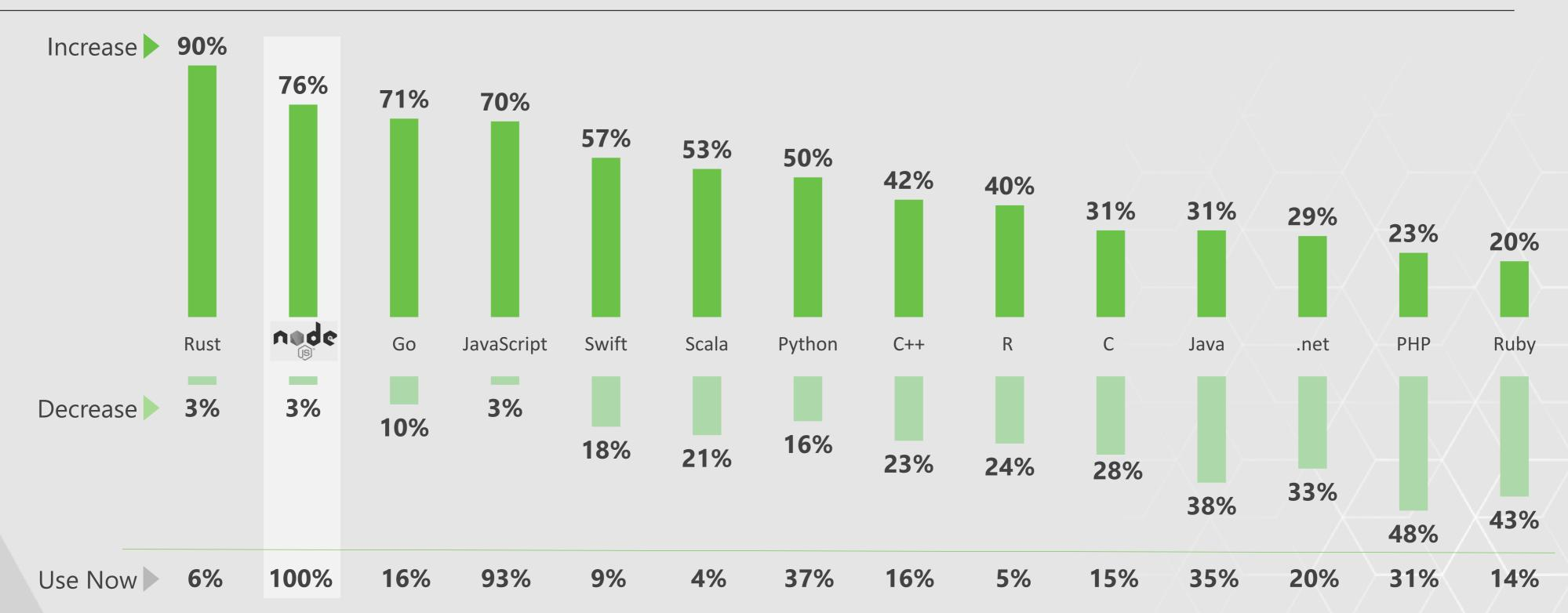


### LANGUAGES USED

# Expected change in other languages

- Use of other languages will also increase among current users including Rust, Go, and JavaScript
- Usage of PHP and Ruby appears to be on the decline although many of those in Asia/Pacific plan
  to increase their usage of PHP

# **EXPECTED CHANGE IN USE OVER NEXT 12 MONTHS** among users of each language\*





### LANGUAGES USED

# Other languages used in addition to Node.js

Language usage varies somewhat by region and development focus

PHP is less popular in US / CA and among those outside of traditional programming areas

Despite being less likely to use JavaScript and PHP, those "other" developers use more languages on average (closer to 4), including C++ and C

### **BY REGION**

	US / CA	Full Stack	Front-End	Other
JavaScript	93%	93%	89%	96%
Python	39	35	35	39
Java	34	36	30	48
PHP	23	37	29	38
.Net	22	20	19	19
C++	20	16	13	8
Go	18	14	15	20
C	16	13	15	15
Ruby	20	12	8	11
Average #	3.3	3.2	2.8	3.3

### BY PRIMARY DEVELOPMENT FOCUS

	Back-End	Full Stack	Front-End	Other
JavaScript	92%	95%	94%	84%
Python	36	38	33	41
Java	36	34	35	39
PHP	31	35	29	21
.Net	21	19	21	26
C++	15	15	13	33
Go	17	17	11	15
С	15	13	10	28
Ruby	12	14	14	16
Average #	3.2	3.2	2.9	3.6

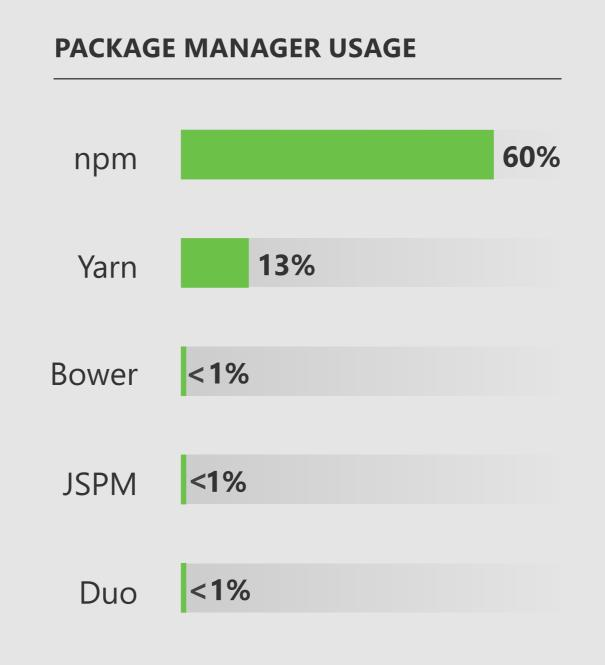


### PACKAGE MANAGERS

# Package manager usage

**npm** is, by far, the most widely used package manager – but **Yarn** is gaining in popularity in many subgroups

Respondents search for packages almost entirely on **npmjs.org** or through **Google / search engine**, which are gaining popularity in APAC and among other developers



# npmjs.org Google / other search engine npmS.IO / npm 1% npmsearch.com 1%

1%

1%

WHERE PACKAGES ARE SEARCHED FOR

StackOverflow /

other commun.

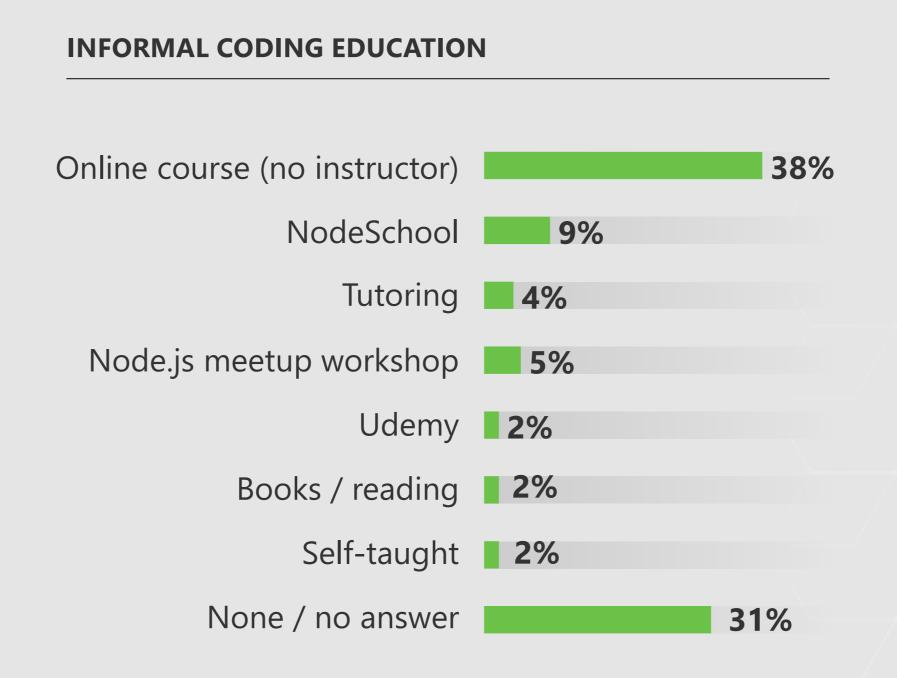
GitHub



The primary way
respondents are gaining
informal coding education
is via online courses
without an instructor –
particularly outside US/CA.

While not widely used, tutoring is more popular in APAC than in other regions.

# Informal coding education



# **OTHER SOURCES** mentioned by 1% or fewer

Google / YouTube NodeGirls

NodeBots Node.js documentation

Code School PluralSight

Code Academy github

Coding Bootcamp Freecode Camp

Online tutorials Blogs/articles

NodeTogether

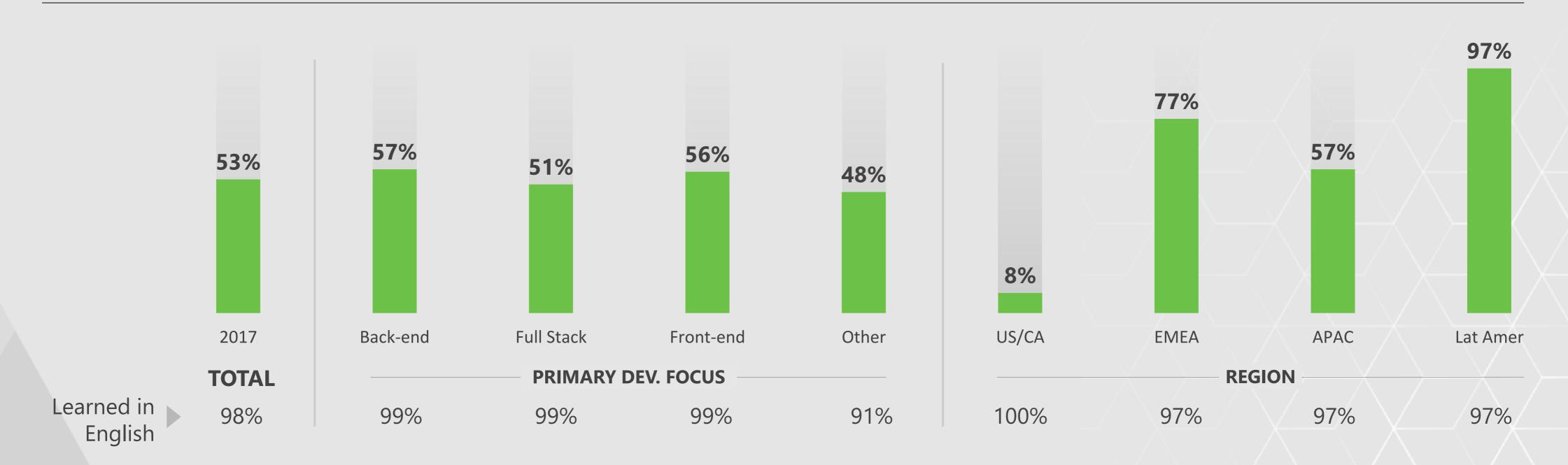


# Node.js Skills Acquisition

Nearly all respondents learned Node.js in English – which is non-native for more than half of respondents

In certain regions – including EMEA and (especially) Latin America – a vast majority of respondents learned Node.js in a non-native language

### **LEARNED NODE.JS IN NON-NATIVE LANGUAGE**



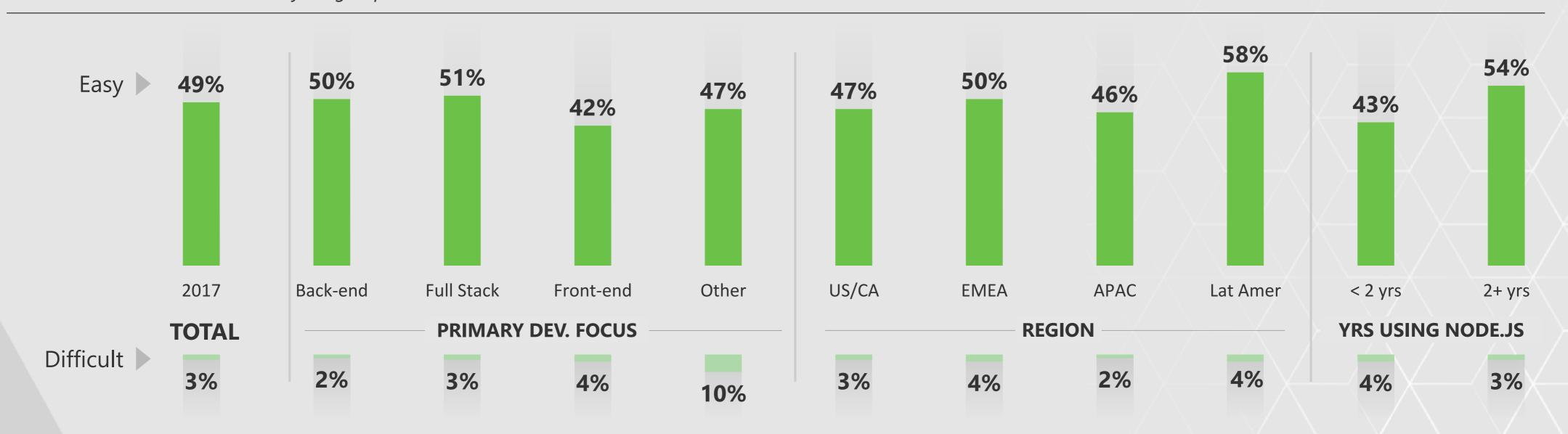


# Ease of learning Node.js

About **half of respondents say it was generally easy** to learn. Very few complain that it is difficult Surprisingly, those in Latin America – who are most likely to have learned in a non-native language – are particularly upbeat about ease of learning

Newer users are less enthusiastic than those using it 2+ years – suggesting that **more could be done to improve the learning experience** 

# **EASE OF LEARNING NODE.JS** by subgroup





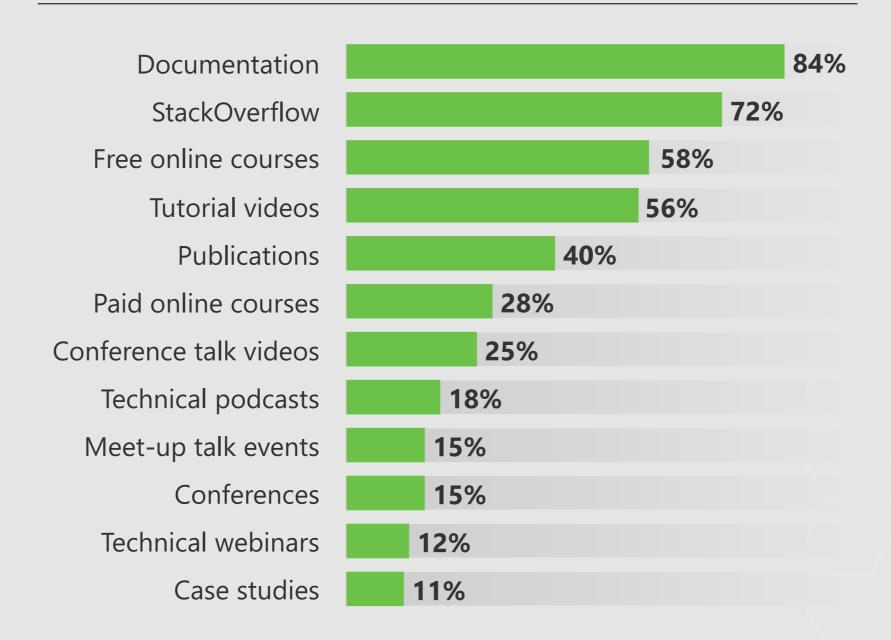
# Resources used

Respondents use many resources when learning a new language – documentation and StackOverflow chief among them

Tutorial videos are also widely used

While documentation and StackOverflow are still top, newer Node.js users are more likely than others to also use free & paid online courses and tutorial videos

# RESOURCES RELY ON MOST WHEN LEARNING NEW LANGUAGE / FRAMEWORK / RUNTIME ENVIRONMENT



# **RESOURCES USED BY YEARS** using Node.js

	< 2 yrs	2+ yrs
Documentation	80%	88%
StackOverflow	71	72
Free online courses	66	52
Tutorial videos	62	52
Publications	39	40
Paid online courses	35	24
Conference talk videos	19	29
Technical podcasts	16	19
Meetup talk events	10	17
Conferences	11	18

# **OTHER RESOURCES** used by 8% or less

Meet-up coding events

Workshops (independ-ent of conf's)

Enterprise tooling

Enterprise services

Biz case study podcasts

Biz case study webinars



### **BACKGROUND**

# Methodology

- This report presents selected findings from the 2018 Node.js User Survey.
- The primary objective of the research was to profile Node.js users and identify potential areas of improvement. The findings will be used for program development, marketing and PR/external communications.
- The study was conducted online from Oct 5, 2017 to January 7, 2018 via a self-administered survey.
- The survey was fielded worldwide in English and Chinese to encourage maximum response.
- The survey link was distributed by the Node.js Foundation through a number of channels including email, Twitter, conferences, blogs and word of mouth (meet-ups).
- A total of 1,626 individuals responded to at least some questions in the survey.\*
- To ensure data integrity and unbiased interpretation, data analysis and reporting was conducted by Research Collaborative, an independent market research firm.
- Numbers may not total to 100% due to rounding






# Thank you

For more information:

Contact [presenter]

+1 (xxx) xxx-xxxx

xxxxxxxx@yyyyy.zzz



# 2019 NODE.JS USER STUDY DETAILED REPORT OF FINDINGS

May 2018

Appendix

THELINUXFOUNDATION

### **BACKGROUND**

# Overview / methodology


- This report presents selected findings from the 2018 Node.js User Survey.
- The primary objective of the research was to profile Node.js users and identify potential areas of improvement. The findings will be used for program development, marketing and PR/external communications.
- The study was conducted online from Oct 5, 2017 to January 7, 2018 via a self-administered survey.
- The survey was fielded worldwide in English and Chinese to encourage maximum response.
- The survey link was distributed by the Node.js Foundation through a number of channels including email, Twitter, conferences, blogs and word of mouth (meet-ups).
- A total of 1,626 individuals responded to at least some questions in the survey.\* ^
- To ensure data integrity and unbiased interpretation, data analysis and reporting was conducted by Research Collaborative, an independent market research firm.
- Numbers may not total to 100% due to rounding



### SECTION HIGHLIGHTS

# Business / personal profile

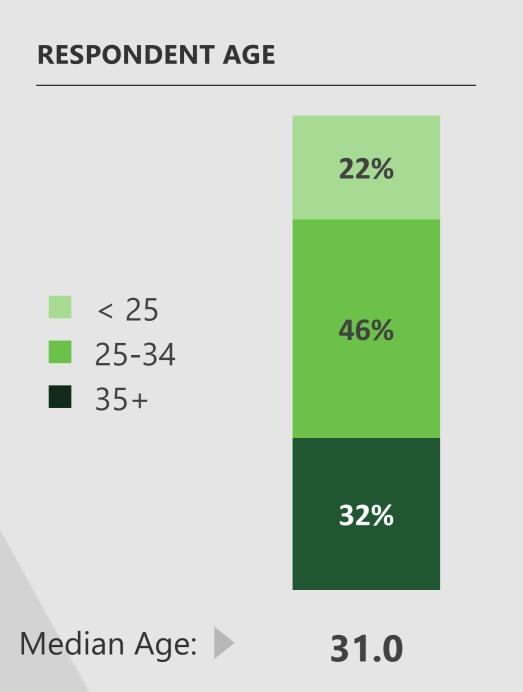
- As with last year, the typical Node.js user is male, age 31 and college educated.
- A majority are developers, in small (<100 employees) companies, with 5+ years of professional development experience.
- Although many have 10+ years total development experience, this year's respondents are less experienced in terms of total development experience.
- Respondents come from across the globe, but most are in US/CA or EMEA.
- Collectively, respondents speak over 60 languages, but for nearly half English is primary.
- The mix of countries has changed somewhat since last year with fewer from US and China and more from India and Canada.
- There are considerable differences in personal and business characteristics, with those from US/CA older, more experienced, and from larger companies than users elsewhere.

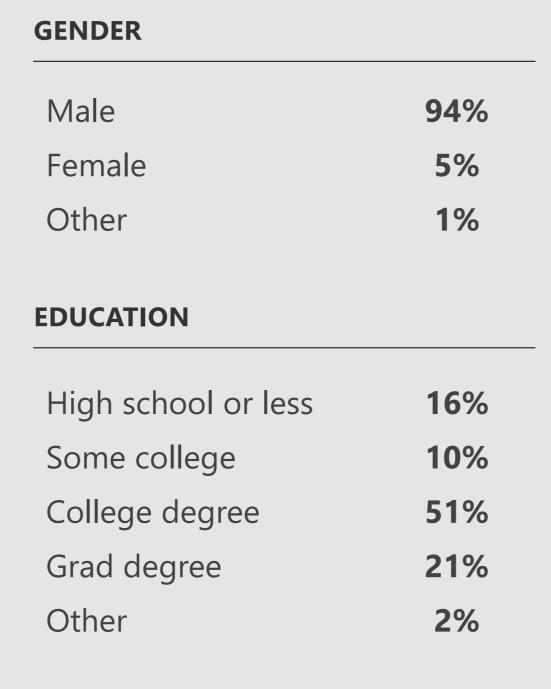


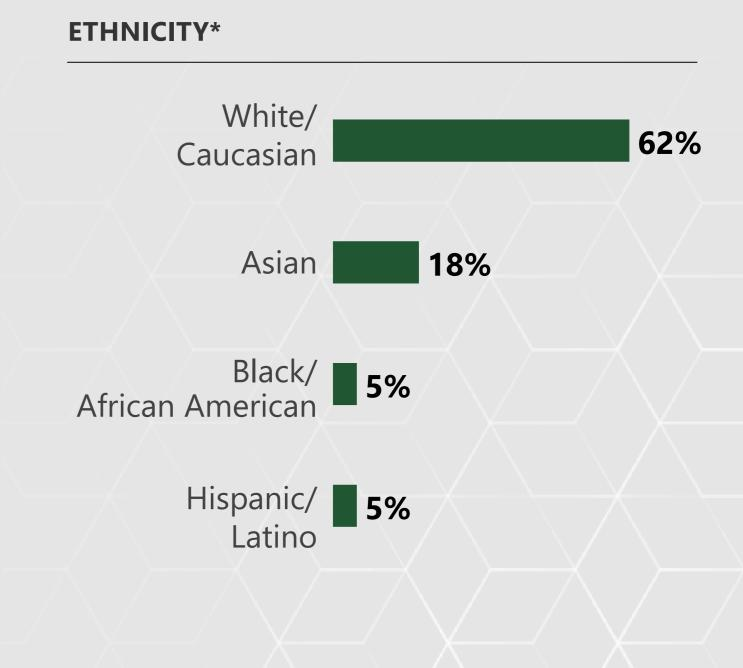


# Personal characteristics

- The typical Node.js user is male, age 31, college educated and white.
- Respondents are slightly older in this wave, but gender and education are unchanged.









### BUSINESS/PERSONAL PROFILE

# Profile by region

- There are notable differences in business and personal profile by region.
- Those in the US/CA are older, more experienced and work in larger companies than their peers around the globe.
- EMEA respondents are particularly highly educated.
- The profile of APAC respondents has changed in many respects vs. last wave perhaps not surprising given the drop in China as a percentage of APAC respondents this year. APAC respondents are relatively new to development.

## **BUSINESS CHARACTERISTICS** by region

	US/CA	EMEA	APAC	LatAm
Co size (median # ee's)	99	24	24	40
Prof'l dev experience (median yrs)	7.5	5.3	3.7	4.4
Prof'l dev experience (10+ yrs)	42%	29%	18%	28%
Developers	60%	67%	64%	70%
Managers	29%	23%	24%	24%

# **PERSONAL CHARACTERISTICS** by region

	US/CA	EMEA	APAC	LatAm
	03/CA	CIVICA	APAC	LatAIII
English primary language	92%	21%	42%	1%
Age (median)	33	31	29	30
Age (% 35+)	41%	31%	20%	24%
Male	91%	95%	97%	96%
Have grad degree	15%	28%	20%	8%



### **SECTION HIGHLIGHTS**

# Node.js usage profile

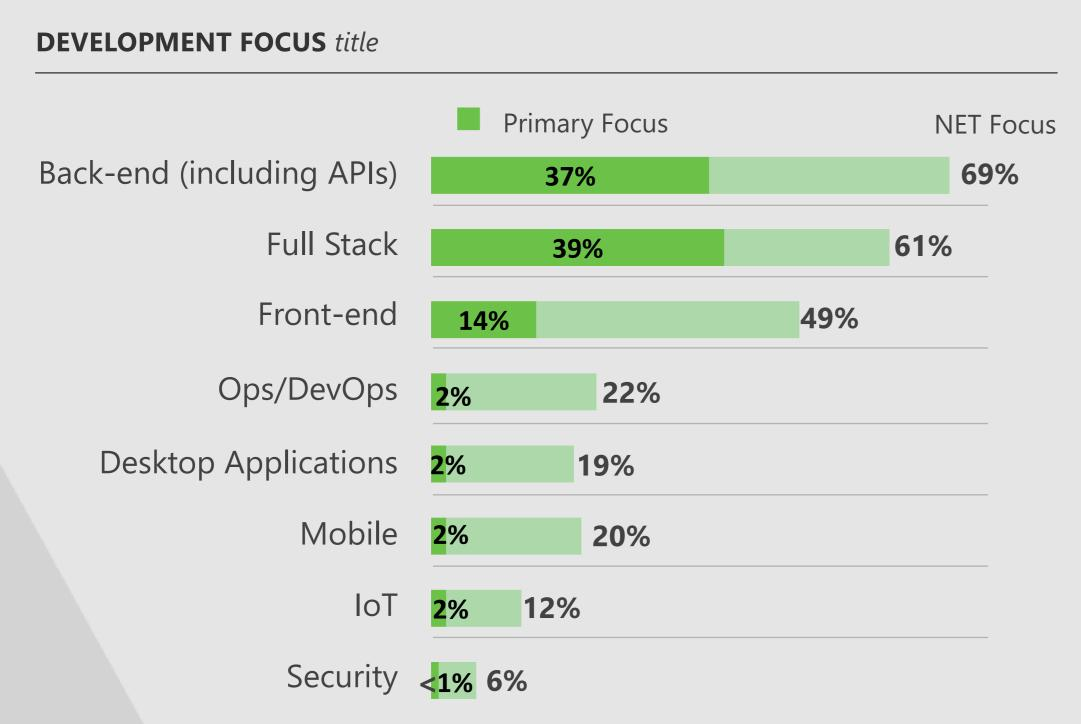
- As with last year, the typical user has been working with Node.js over 2 years, and spends more than half of his development time using it. The vast majority are developing web apps.
- Most respondents are primarily back-end or full stack development-focused, and they use Node.js more regularly at work than others do.
- Relatively few users are primarily focused on "other" non-traditional development areas\*, but those who are tend to be older and more highly educated than others.
- Users are deploying through a range of channels, but AWS is most widely used for production and On-premise or AWS for development. Heroku seems to be growing in popularity in APAC and Latin America.
- More than 4 in 5 back-end and full stack developers are using Node.js frameworks; Express is tops, but Graph QL is increasingly prevalent this wave.
- Most are using a transpiler and module bundler (especially full stack and front-end developers). Babel is the preferred transpiler, but Typescript is growing. Webpack continues to dominate the module bundler space.
- Ubuntu is the primary OS/Distro used in production, and MAC OS in development but Windows seems to be growing in popularity for both (especially in US/CA and EMEA).





# Development focus

- Three in four Node.js users are focused primarily on back-end or full stack development
- There has been a slight drop in this wave in those who have any focus on back-end development
- US / CA respondents are more focused on full stack than back-end
- Ops / DevOps is really only a focus in US / CA although even here, it is not widely focused on



# **PRIMARY DEVELOPMENT FOCUS** by region

Primary Dev	elopme	nt Focu	s by Reg	gion
	US/CA	EMEA	APAC	LatAm
Back-end	32%	38%	43%	42%
Full Stack	42	39	38	41/
Front-end	15	14	13	11
Ops / DevOps	3	1	<1	1
Desktop Apps	2	2	2	1
Mobile	2	2 /	2	2
IoT	1	2	1	2
Security	<1	1	<b>/ &lt;1</b>	0



# Profile by development area

- There are some differences in users' business and personal characteristics based on development focus.
- Full stack developers have been using Node.js the longest, and along with back-end developers, spend the most time with it.
- Those outside of the three traditional development areas tend to be older and more highly educated than others.

# **BUSINESS CHARACTERISTICS** by primary development focus

	Back- end	Full Stack	Front- end	Other
Co size (median # ee's)	54	37	79	44
Prof'l dev experience (median yrs)	4.7	6.0	5.6	6.1
Prof'l dev experience (10+ yrs)	31	32	29	38
Developers	69%	61%	71%	50%
Managers	25%	28%	19%	32%
Years using Node.js (median)	2.2	2.5	2.3	2.2
% Prof Dev time Use Node.js (median)	61%	62%	27%	39%

# **PERSONAL CHARACTERISTICS** by primary development focus

	Back- end	Full Stack	Front- end	Other
English primary language	43%	48%	44%	48%
Age (median)	31	31	31	35
Male	94%	95%	95%	91%
Have grad degree	22%	19%	18%	29%
US/CA	27%	34%	35%	39%
EMEA	46%	43%	45%	45%
APAC	19%	16%	15%	10%
Latin America	8%	8%	6%	4%

"Other" includes: Ops/Dev Ops, Desktop Applications, Mobile, IoT and Security



# Where deploy code

- EMEA respondents are less likely than others to use AWS, preferring on-premise infrastructure. US/CA respondents are also likely to be deploying via on-premise infrastructure
- Heroku is growing in both APAC and Latin America, and is one of the top choices for deployment for development in Latin America

# WHERE PRIMARILY DEPLOY NODE.JS CODE by region

For <u>Production</u>					For <u>Development</u>				
	US/CA	EMEA	APAC	LatAm		US/CA	EMEA	APAC	La
Amazon Web Services	37%	23%	42%	40%	On-Premise Infrastructure	32%	32%	20%	2
On-Premise Infrastructure	20	27	11	12	Amazon Web Services	24	17	27	
Heroku	11	11	12	16	Heroku	9	12	16	2
Digital Ocean*	7	9	7	7	Digital Ocean*	5	6	7	
Google Cloud	4	5	5	6	Google Cloud	3	4	4	
Microsoft Azure^	5	4	7	5	Microsoft Azure^	3	4	7	
IBM Bluemix	2	1	1	3	IBM Bluemix	1	1	1	
Red Hat Openshift^	1	1	2	1	Red Hat Openshift^	1 /	1	/\1/	
Depl not req'd	5	7	4	4	Depl not req'd	16	16	14	1



# Where deploy code

- Deployment also varies somewhat based on development focus.
- AWS is widely used by back-end, full stack and front-end developers, but less so for others.
- Heroku is relatively popular among full-stack developers.

# WHERE PRIMARILY DEPLOY NODE.JS CODE by primary development focus

For <u>Production</u>					For <u>Development</u>				
	Back-end Full Stack Front-end Othe		Other		Back-end	Other			
Amazon Web Services	36%	33%	29%	16%	On-Premise Infrastructure	29%	29%	33%	25%
On-Premise Infrastructure	23	20	24	20	Amazon Web Services	24	22	17	10
Heroku	10	14	9	8	Heroku	12	14	9	7
Digital Ocean*	5	11	8	5	Digital Ocean*	3	8	7	4
Google Cloud	5	5	4	5	Google Cloud	3	4	2	4
Microsoft Azure^	5	4	4	9	Microsoft Azure^	5	3	2	<b>7</b>
IBM Bluemix	2	1	0	3	IBM Bluemix	1	1	1	2
Red Hat Openshift^	1	1	1	2	Red Hat Openshift^	1	1/	1	2
Depl not req'd	4	3	13	13	Depl not req'd	15	12	20	27

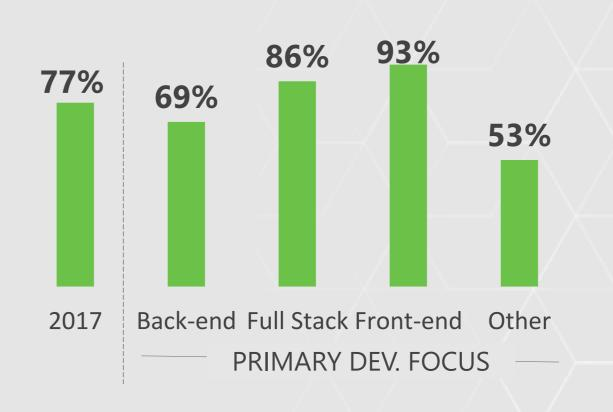


# Transpilers and bundlers

- Most respondents use a transpiler and module bundler particularly front-end and full stack developers.
- Use of transpilers has risen since last year; Babel is most common, but use of Typescript is on the rise.
- Webpack seems to be solidifying its notable lead among module bundlers.

# 78% 57% 47% 2017 Back-end Full Stack Front-end Other PRIMARY DEV. FOCUS

# USE A MODULE BUNDLER





# Primary OS / distro

- Distro use varies somewhat by region, with Ubuntu more popular in APAC and Latin America, and MAC OS more popular in US / CA
- Debian-based Linux, while not widely used anywhere for development, is somewhat popular in EMEA and Latin America in production

# PRIMARY OS / DISTRO USED by region

In <u>Production</u>					In <u>Development</u>				
US/CA	EMEA	APAC	LatAm		US/CA	EMEA	APAC	LatAm	
6%	3%	3%	3%	MAC OS	50%	35%	40%	33%	
12	12	14	3	Windows	22	27	23	15	
37	37	45	41	Ubuntu	15	21	27	37	
14	26	16	28	Debian-based Linux	4	6	4	5	
16	11	15	17	Ent. Linux & Fedora	4	3	3	3	
3	3	2	1	Arch Linux	2	4	3	4 >-	



# Primary OS / distro

- Primary distro varies somewhat by development focus
- Ubuntu is most popular among back-end and full stack developers, while Windows is more popular among front-end and "other" developers (where it is the #1 choice for both production and development)

# **PRIMARY OS / DISTRO USED** by primary development focus

In <u>Production</u>					In <u>Development</u>					
Back	-End	Full Stack	Front-End	Other		Back-End	Full Stack	Front-End	Other	
39	%	3%	8%	6%	MAC OS	36%	47%	48%	26%	
8	}	9	18	29	Windows	21	21	29	39	
4	2	41	30	25	Ubuntu	26	20	14	20	
1	9	24	19	15	Debian-based Linux	5	5	2	6	
1	7	12	14	9	Ent. Linux & Fedora	6	3	1	0	
3		2	3	2	Arch Linux	4	2	4	3	



### **SECTION HIGHLIGHTS**

# Languages Used

- Node.js users are using a range of other languages besides Node.js more than
   3 on average, including primarily JavaScript, Python, Java and PHP.
- A third are using ES2017 or above three times as many as in last year.
- APAC users use fewer languages on average than others, while those outside traditional development areas use more particularly C++ and C.
- Most expect to increase their use of Node.js over the next 12 months and the number is rising. Growth will likely come from outside the US/CA particularly in Latin America or EMEA.
- Use of other languages is also expected to increase including Rust, Go and JavaScript.
- Usage of Ruby has dropped, and users are far more likely to say they will "decrease" usage than increase over the next 12 months.
- PHP is less popular in US/CA and among "other" developers; and, many of those who use it say they will decrease usage over the next 12 months.
- Go and Swift may be stealing the attention of Node.js users many of those who plan to maintain/decrease with Node.js will increase with Go or Swift in the next 12 months.



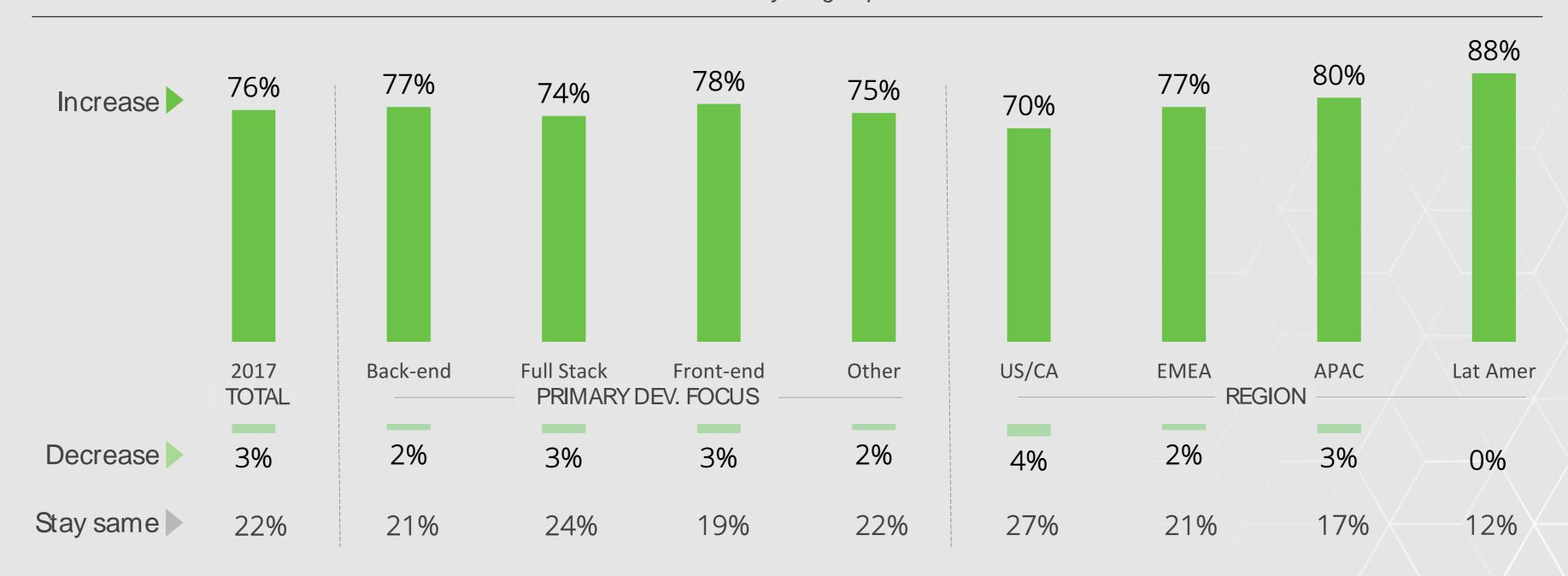


#### LANGUAGES USED

### Expected change in Node.js usage

- Three quarters of respondents say they plan to increase their use of Node over the next 12 months up from 2016
- The rise in increased usage is attributable to back-end developers and those in EMEA, although Latin American respondents are most likely to say they will increase their usage

### EXPECTED CHANGE IN USE OF NODE. JS OVER NEXT 12 MONTHS by subgroup





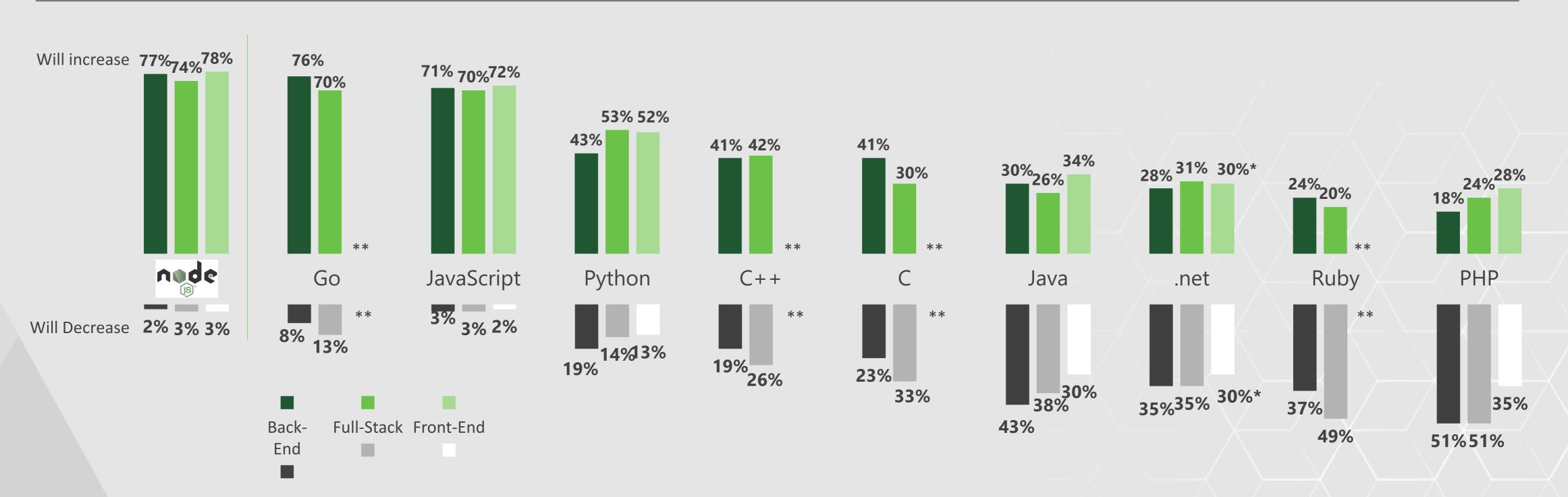
37

#### LANGUAGES USED

# Expected change in other languages

• Planned usage does not vary considerably across the three main developer segments – except that back-end developers are particularly likely to decrease their use of Java and front-end developers are less likely to decrease their use of PHP.

### **EXPECTED CHANGE IN USE OVER NEXT 12 MONTHS** among users of each language\*





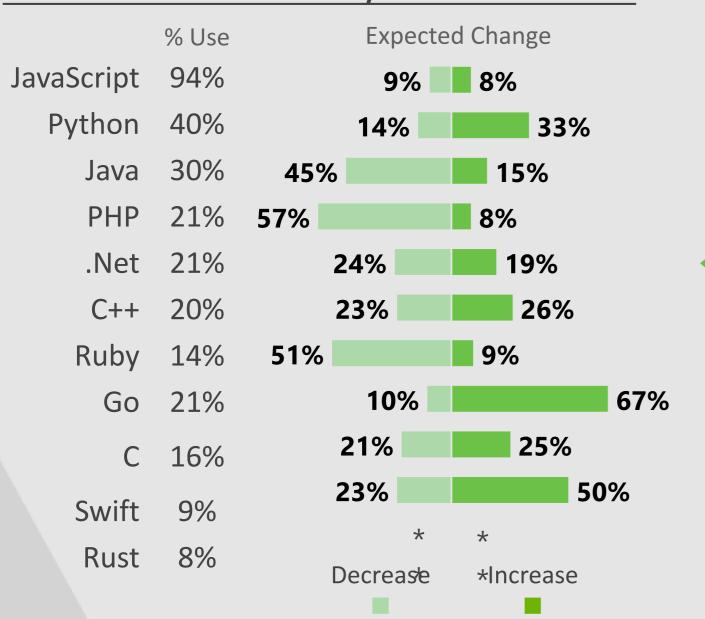
#### LANGUAGES USED

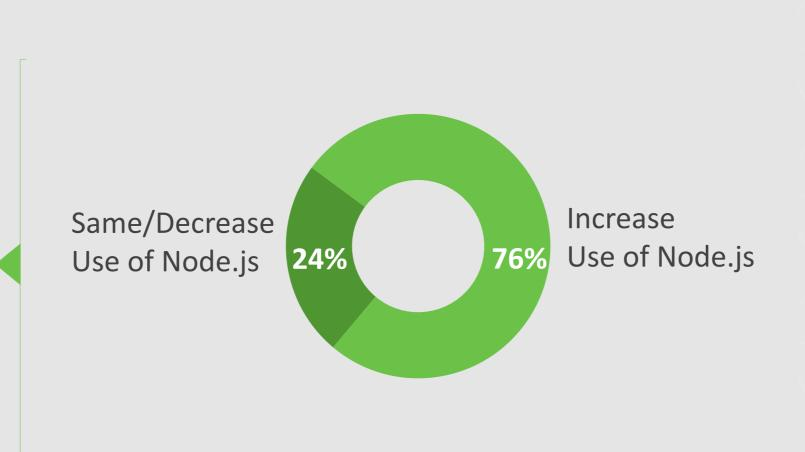
### Expected change in other languages

- Those who plan to increase their use of Node.js will be increasing their use of a number of other languages as well
- Many of those who will hold steady/decrease with Node.js will be increasing their focus on Go or Swift

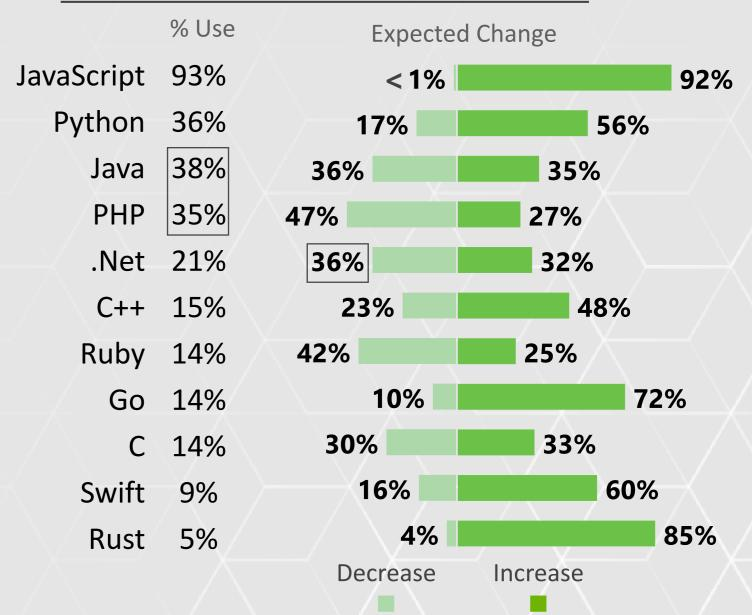
#### **EXPECTED CHANGE IN USE OVER NEXT 12 MONTHS**

### OTHER LANGUAGES: STEAD/DECREASE NODE.JS





#### OTHER LANGUAGES: INCREASE NODE.JS






#### SECTION HIGHLIGHTS

# Package Managers

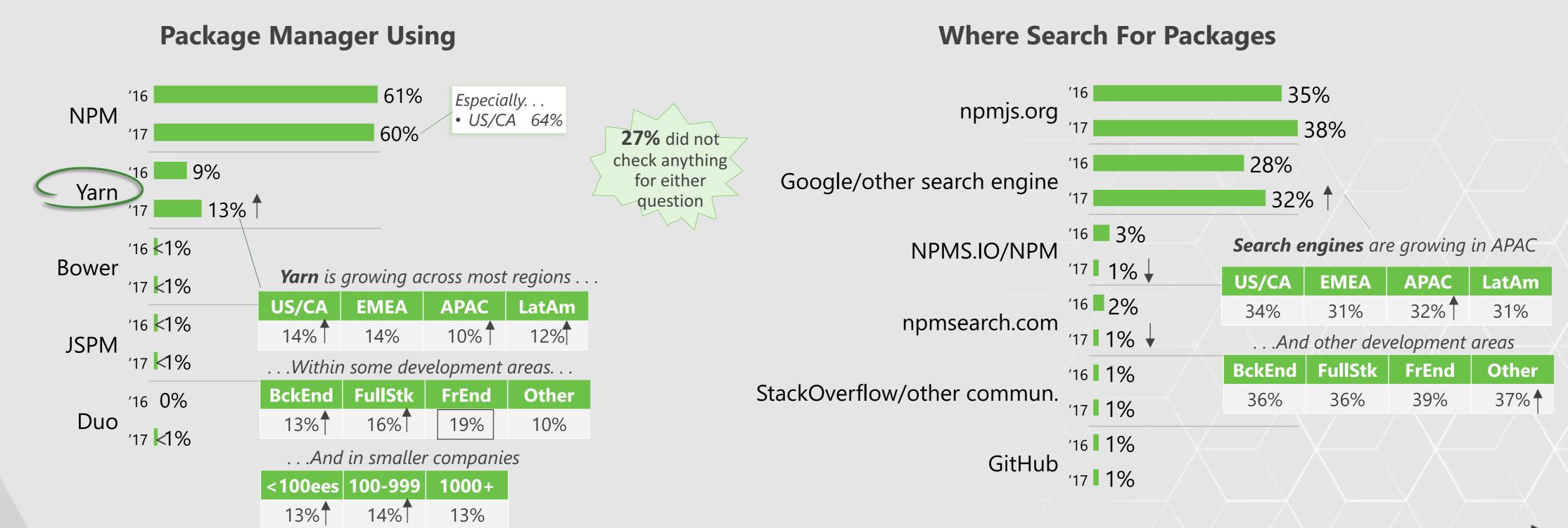
- npm is by far the most widely used package manager, but Yarn is gaining in popularity.
- Node users search for packages primarily on ptmjs.org or Google/search engines; the use of Google/search engines has increased since last year.
- It is becoming increasingly important to users to manage different packages for multi environments. Those in APAC and Latin American regions are most likely to see this as a priority.
- Availability of multiple registries is not widely seen as important in certain segments like EMEA, US/CA and small companies.
- Latin America is the only area where having multiple registries *is* an important priority.





# Package Manager Usage

- NPM is, by far, the most widely used package manager but Yarn is gaining in popularity in many subgroups.
- Respondents search for packages almost entirely on npmjs.org or through Google/search engine, which are gaining popularity in APAC and among other developers.

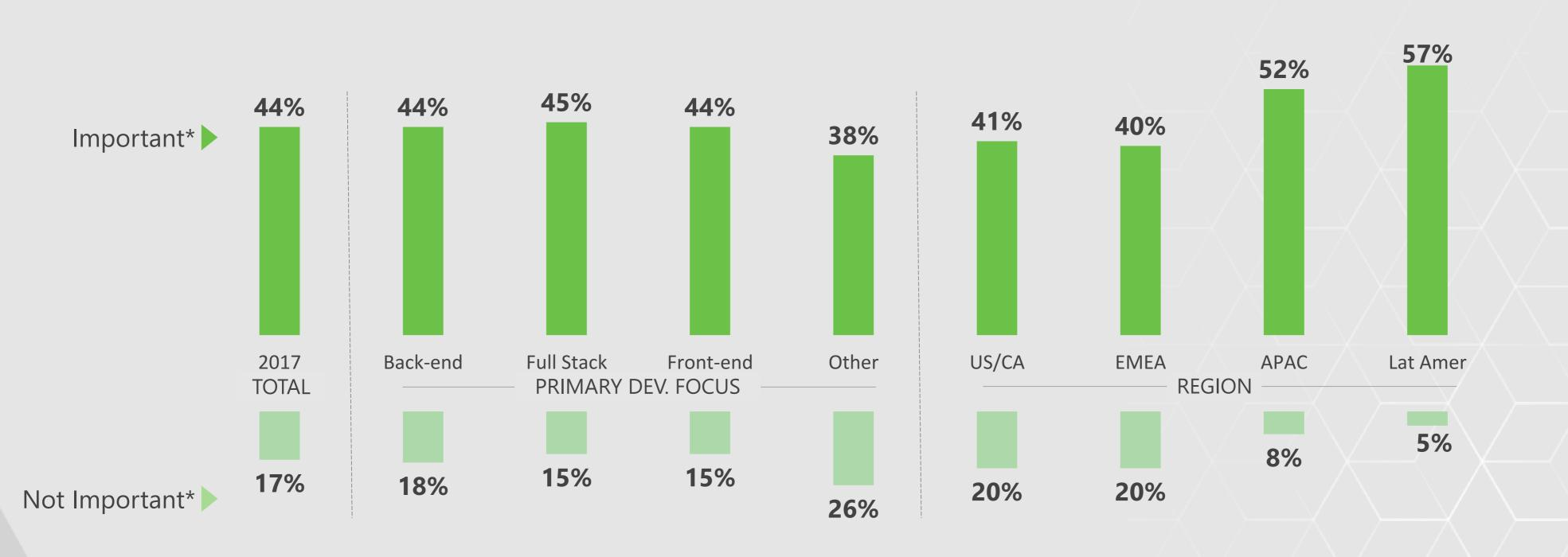




# Managing different packages

- It is becoming increasingly important to be able to manage different packages for multi environments the rise most evident among full stack developers and those in US / CA
- These rises notwithstanding, managing different packages is particularly important to those in APAC and Latin America

### **IMPORTANCE OF MANAGING DIFFERENT PACKAGES FOR MULTI ENVIRONMENTS** e.g., react vs react-native or cli

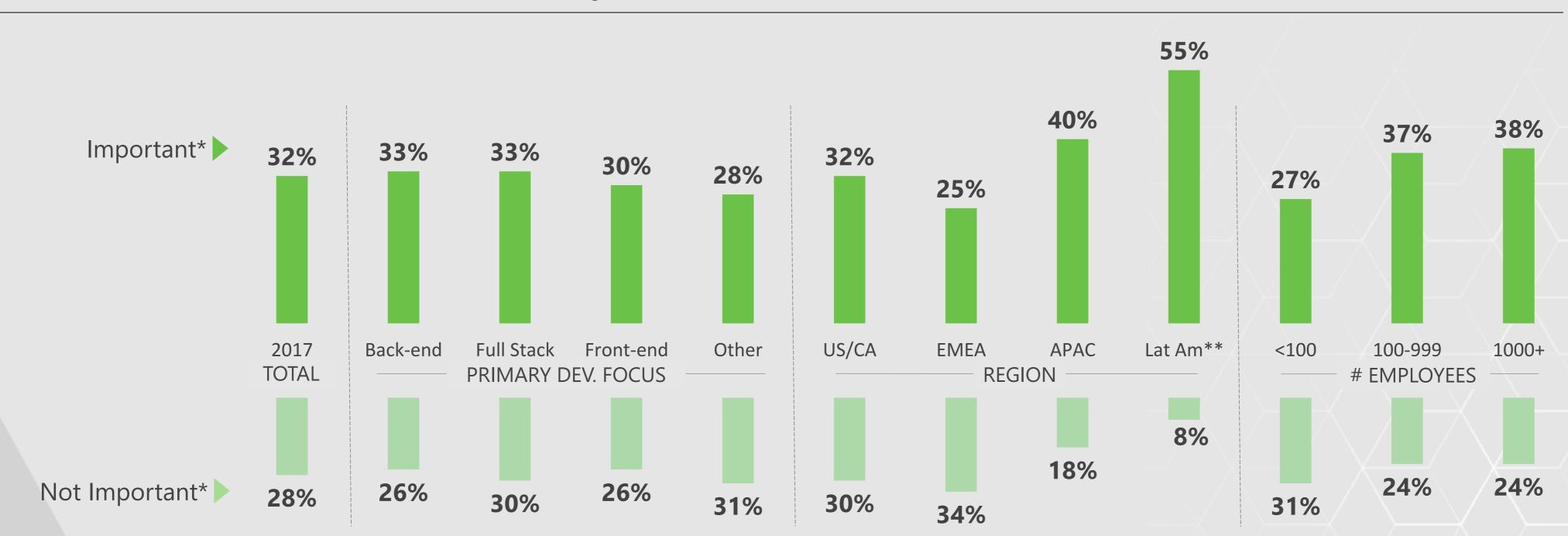




# Availability of Multiple Registries

- The availability of multiple registries is not widely seen as important at least not outside Latin America.
- EMEA respondents, and those in companies with fewer than 100 employees are least likely to value access to multiple registries.

### **IMPORTANCE OF AVAILABILITY OF MULTIPLE REGISTRIES** e.g., react vs react-native or cli






#### **SECTION HIGHLIGHTS**

# Learning Node.js

- The main way Node.js users learn a new language is through online courses without an instructor, especially outside the US/CA
- Nearly all users learned Node.js in English but for more than half, it was not their native language.
- EMEA and Latin American users are most likely to have learned in a non-native language.
- There has been a rise in those who say it is easy to learn Node.js, and improvement in scores for availability and quality of resources in several topic areas.
- Latin American users, despite having learned in non-native language, give particularly high scores for availability, quality and overall ease of learning.
- There are some differences perceptions by subgroup, with APAC and EMEA having some concerns, and mid-size companies perhaps faring better than others.
- Newer Node.js users are less enthusiastic about availability and quality of resources than longer term users, although most are still positive.
- Documentation and StackOverflow are the main sources users rely on when learning a new language but free online courses and tutorial videos are also important and something users would like more of (especially new users and those in Latin America.

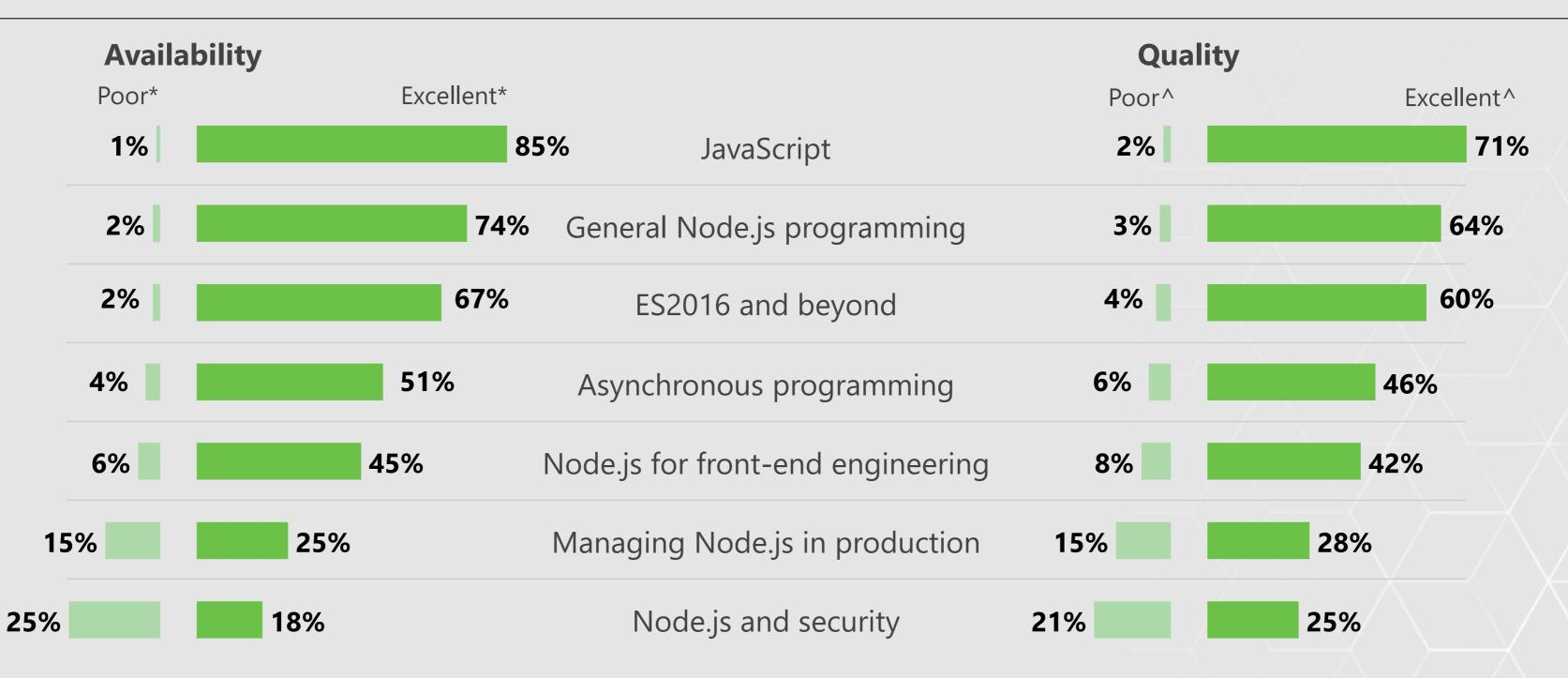




# Learning resources

- There have been notable improvements in access to and/or quality of learning resources particularly for General Node.js programming and Asynchronous programming
- Still, more needs to be done to improve ratings for resources around managing Node.js in production and Node.js and security for both areas, high negative scores are a red flag

#### **AVAILABILITY / QUALITY OF LEARNING RESOURCES**



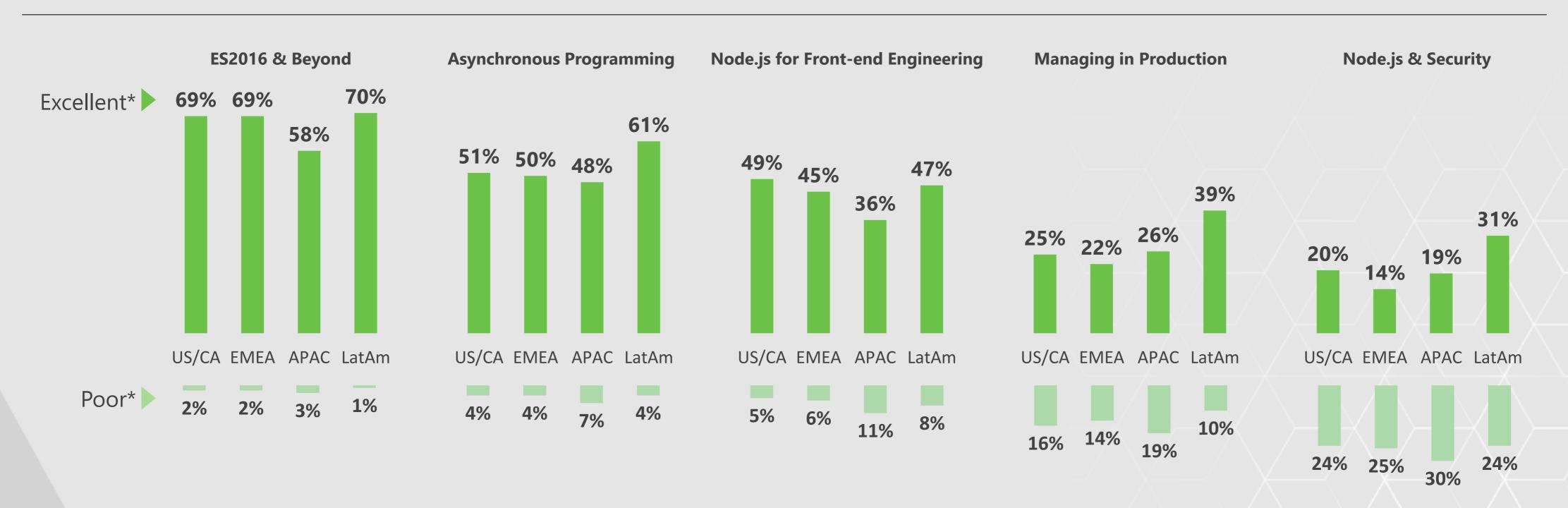


#### LEARNING NODE.JS

# Learning resources

 Perceptions of availability of resources vary considerably by region – with those in Latin America generally more upbeat, but those in APAC and EMEA having concerns in some specific topic areas

#### **AVAILABILITY OF LEARNING RESOURCES BY REGION** selected resources



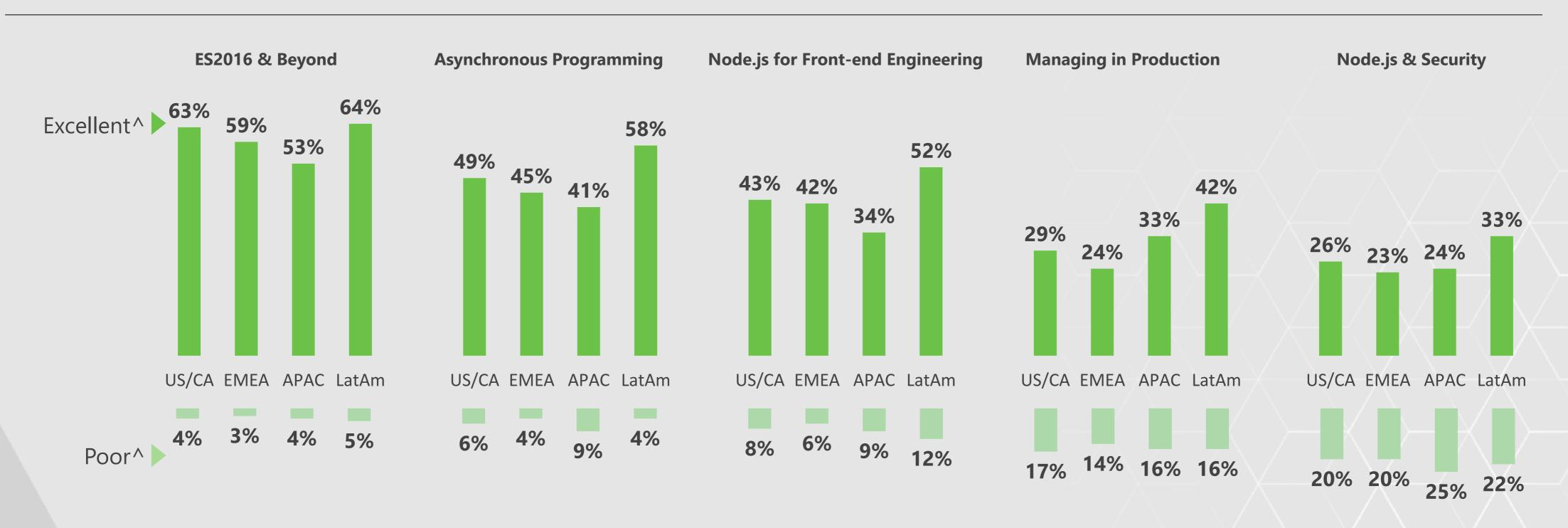


#### LEARNING NODE.JS

# Learning resources

• A similar pattern exists with regard to quality: Latin America respondents are more pleased with quality while APAC and (less so) EMEA have concerns

#### **AVAILABILITY OF LEARNING RESOURCES BY REGION** selected resources

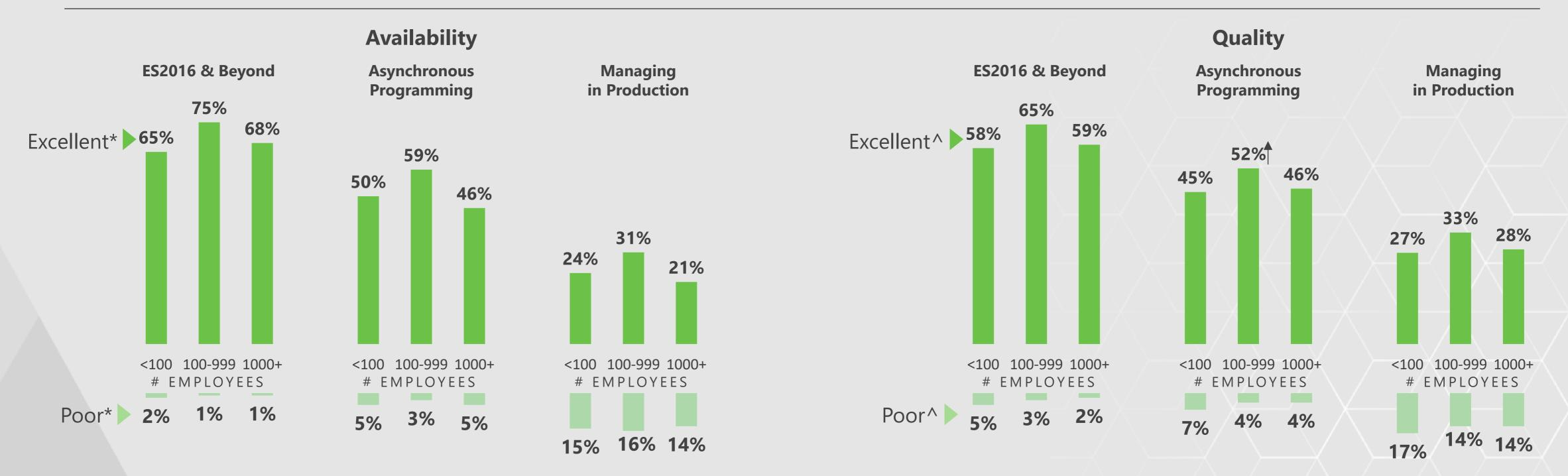




# Learning resources

- Respondents in mid-size companies perceive greater access to some learning resources than those in larger and smaller firms, but perceived quality is only marginally better
- To the extent there has been an improvement in perceptions of availability of resources, it's coming from midsize and smaller companies

### **AVAILABILITY / QUALITY OF LEARNING RESOURCES BY CO SIZE** selected resources

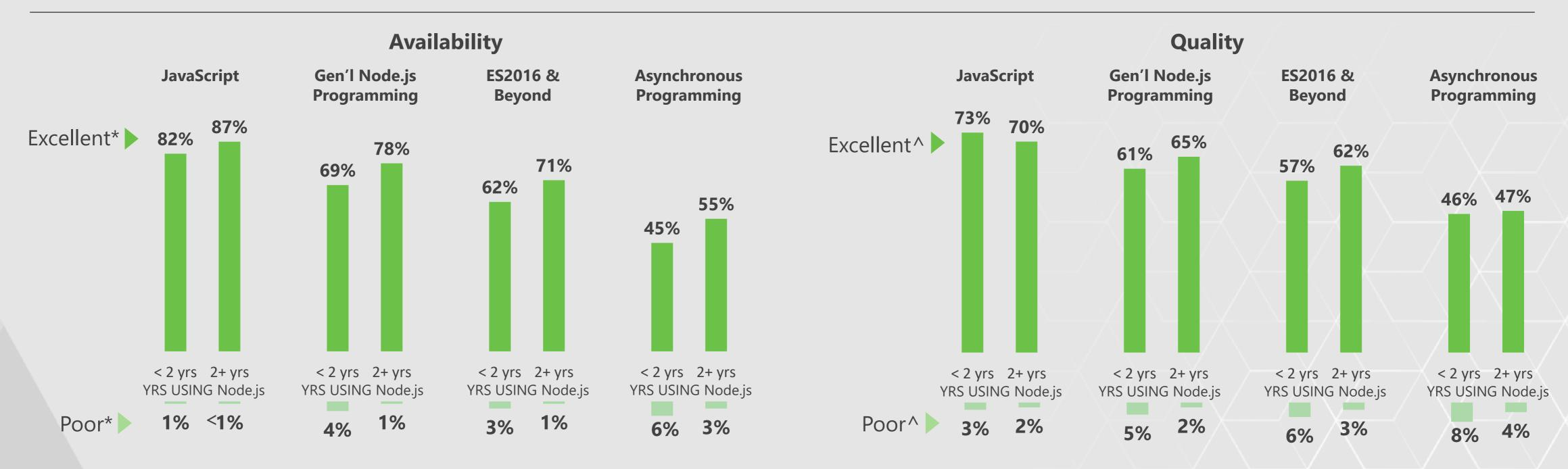




### Learning Resources

- Newer Node.js users give lower scores than others on availability in several topic areas
- While still low, their higher negative ratings are worthy of note

#### **AVAILABILITY / QUALITY OF LEARNING RESOURCES BY USING NODE.JS** selected resources

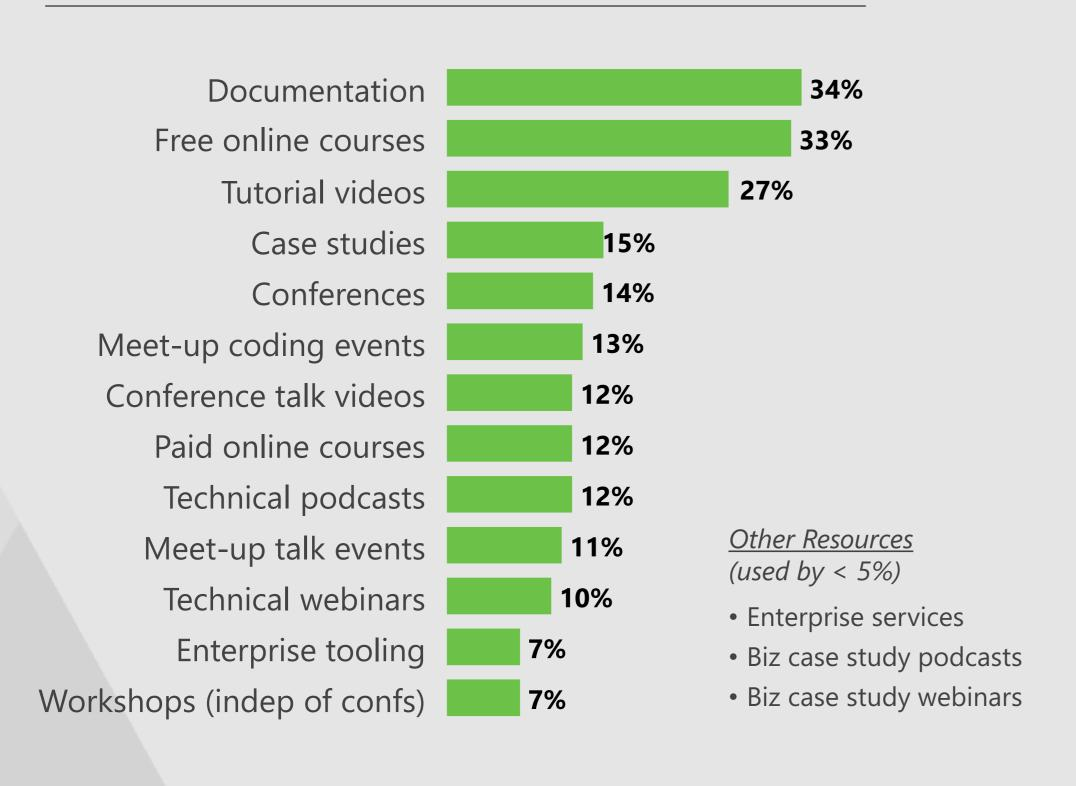




### Resources used

- To the extent users want more learning resources, documentation, free online courses and tutorial videos top the list
- Consistent with their current usage, new Node.js users are particularly likely to want free online courses and tutorial videos

### **RESOURCES WOULD LIKE MORE OF** top mentions



### **RESOURCES WOULD LIKE MORE OF BY USING NODE.JS\*** top mentions

	< 2 yrs	2+ yrs
Documentation	33%	34%
Free online courses	42	27
Tutorial videos	30	25
Case studies	15	16
Conferences	12	16
Meet-up coding events	14	12
Paid online courses	14	10
Technical podcasts	12	12



#### LEARNING NODE.JS

### Resources used

- Latin American users are particularly open to new learning resources particularly around free online courses, tutorial videos, conferences and (increasingly) conference talk videos
- Front end developers are less likely than others (and than last wave) to want more meet-up events

### **RESOURCES WOULD LIKE MORE OF** top mentions

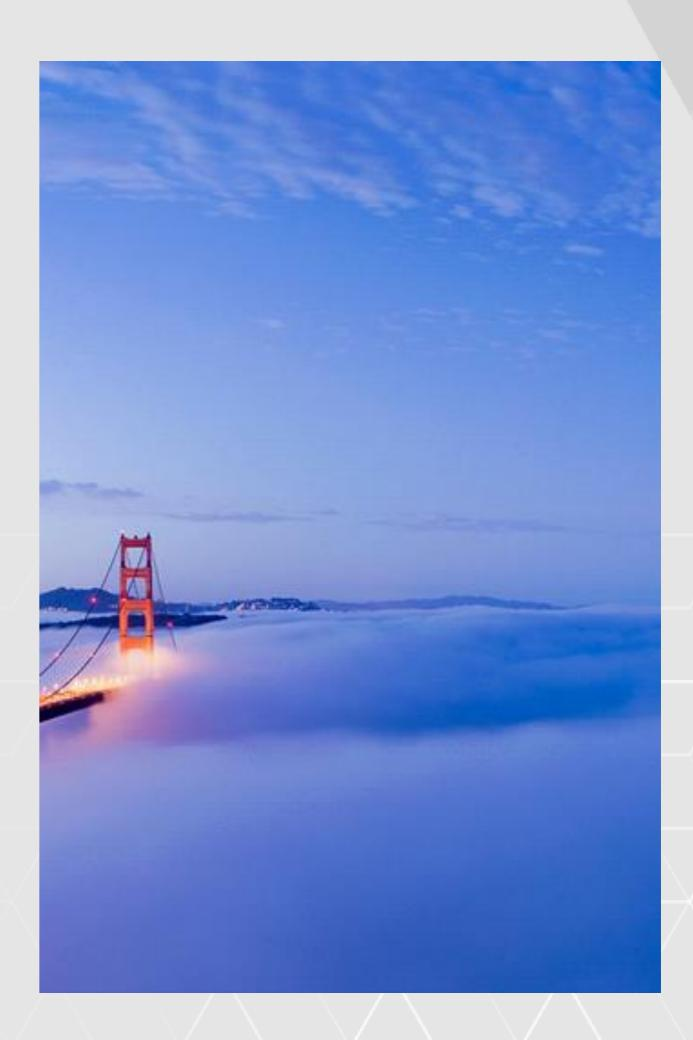
By Region					By Primary Development Focus				
US/CA	EMEA	APAC	LatAm		Back-End	Full Stack	Front-End	Other	
34%	34%	34%	36%	Documentation	40%	38%	35%	34%	
32	31	36	46	Free online courses	39	38	38	35	
27	24	30	39	Tutorial videos	31	35	27	23	
14	12	15	29	Conferences	18	18	12	10	
11	16	22	21	Case studies	19	17	16	15	
13	10	17	17	Meet-up coding events	16	15	9	13	
11	9	14	17	Meet-up talk events	13	14	8	10	
15	10	12	17	Technical podcasts	18	14	10	7	
12	10	11	22	Conference talk videos	14	13	11	12	



#### **SECTION HIGHLIGHTS**

# Node.js Versions & LTS

- Most Node.js users use a version manager typically Nvm.
- Just over half use LTS release line, but use of current release line is increasing particularly among Full stack and "other" developers, and in smaller companies.
- It is important to most users to have LTS for Node.js, although it is somewhat less important to those in small companies or in EMEA.
- There has been a drop in those who say the LTS schedule support timeframe is 'clear', down to just half of users. Those least likely to see as clear are front-end developers, APAC and those in smaller companies.
- New users are less likely to use a version manager, and are more likely to use
   Apt-Get than their more seasoned peers.
- Importantly, only a minority of new users report a good understanding of the LTS schedule/support timeframe.





### NODE.JS VERSIONS & LTS

More than half of users rely on LTS release line – but that number is slipping

Current is particularly popular among small companies, and newer Node.js users

### Release Line





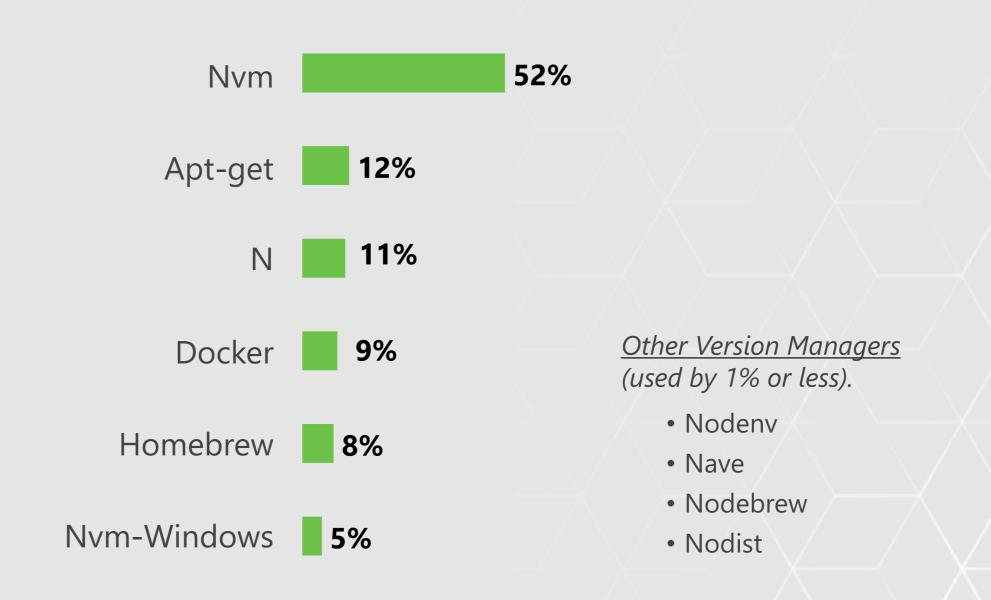
# Version managers

• Three in four Node.js users say they use a Node.js version manager – typically NVM

#### **USE A NODE.JS VERSION MANAGER**



### **NODE.JS VERSION MANAGER USED** top mentions, among those who use any



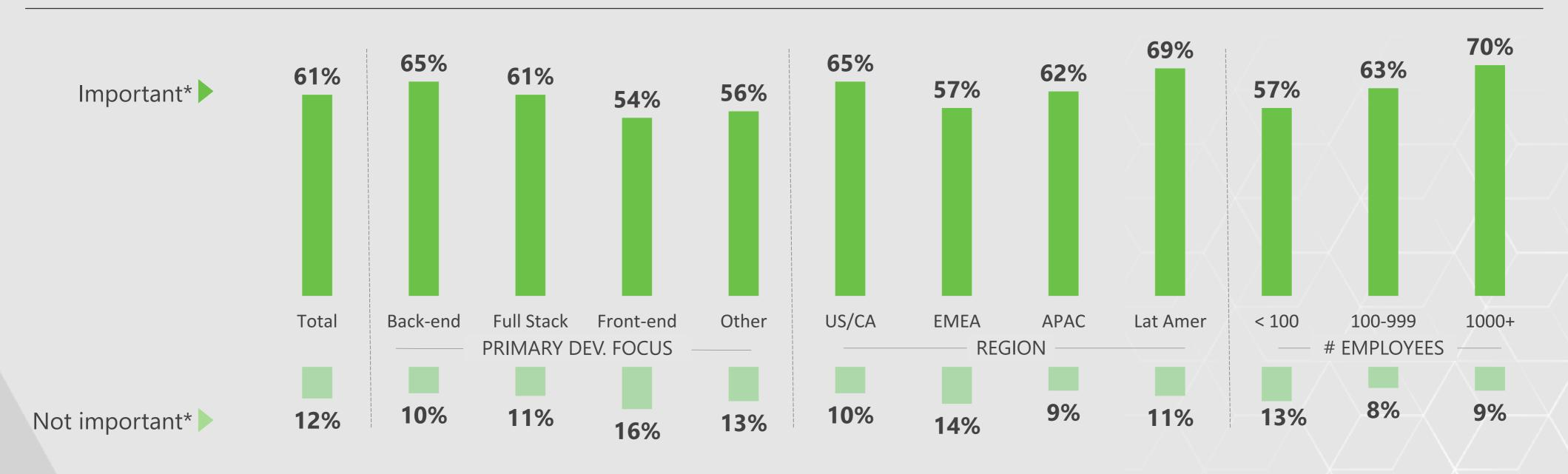


#### NODE.JS VERSIONS & LTS

# LTS support

- It is important to most users to have LTS for Node.js
- Users in EMEA and smaller companies are less likely to see it as a priority, but even here, more than half say it is important

### IMPORTANCE OF HAVING LONG TERM SUPPORT (LTS) FOR NODE.JS





# LTS support

- While many say the LTS Schedule / Support timeframe is clear, that number has dropped significantly since last year overall and across multiple segments
- APAC users, front-end developers and those in small companies are least likely to see LTS schedule / support timeframe as clear

### **IMPORTANCE OF LTS SCHEDULE / SUPPORT TIMEFRAME FOR VARIOUS VERSIONS** by subgroup





### Understanding newer Node.js users

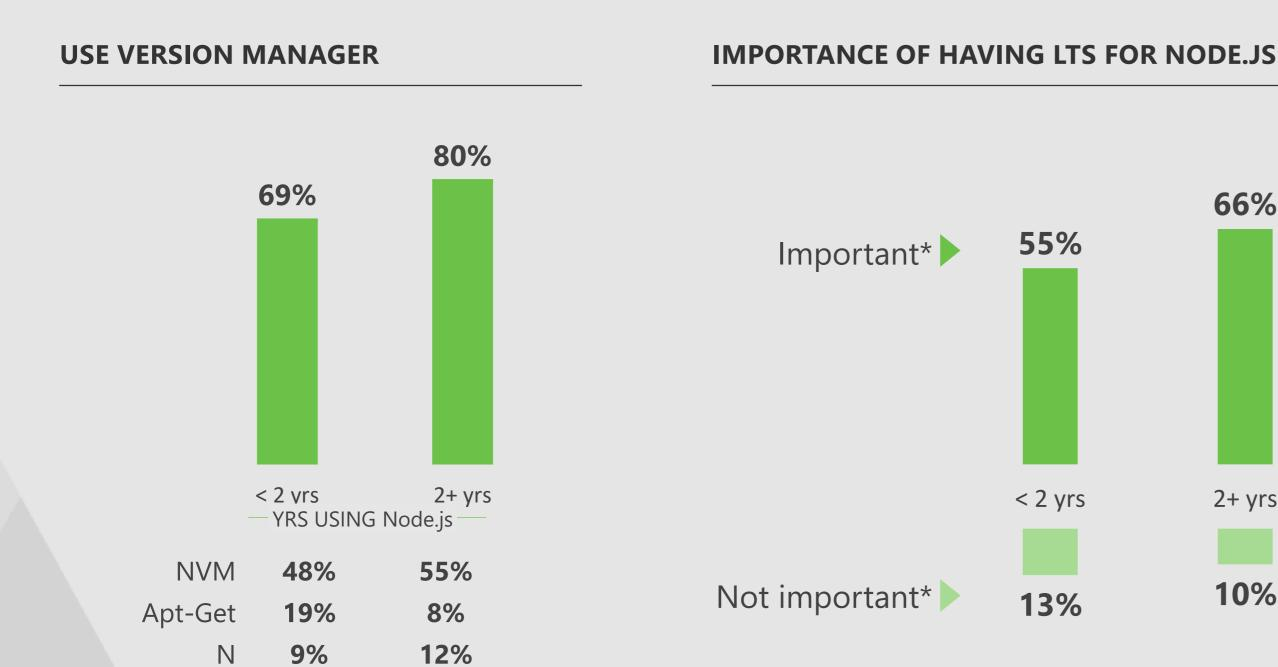
Newer Node.js users are less likely than their more seasoned peers in their use of version manager, and are more likely to use Apt-Get

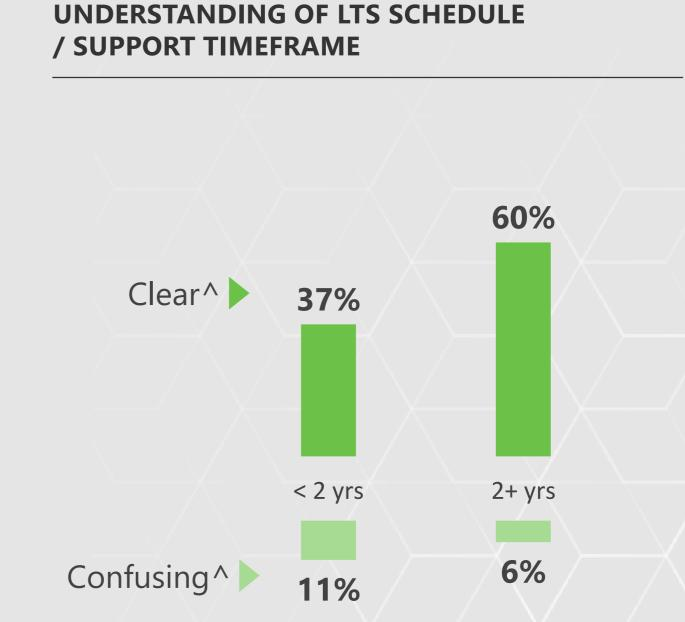
66%

2+ yrs

10%

While it is not as important to them to have LTS support, most novice users still do want it, and their understanding of the schedule/support timeframe is weak








**SOURCE: Q40, Q43, Q45** NOT TRENDED BY SUBGROUP

<sup>\*</sup> Top 3/Bottom 3 box on scale from 1 'not at all important' to 10 'extremely important' ^ Top 3/Bottom 3 box on scale from 1 'very confused' to 10 'perfectly clear'

#### SECTION HIGHLIGHTS

# Node.js Impact & Getting Involved

- Users are very upbeat and excited about Node.js with words like "fast" "easy" "awesome" "simple" "powerful" and "fun" widely used to describe Node.js
- Node.js is continuing to have a positive impact on many users primarily through increased productivity and satisfaction, reduced development costs and increased app performance.
- The impacts may not be immediately clear however: new users are less likely to report positive impacts in many areas.
- While it's not the most widely felt benefit, users in US/CA are more likely than others to say Node.js.js has helped with recruiting.
- Despite their positive perceptions, few have been contributing to open source projects for Node.js.
- There is growing interest in getting involved, however: nearly a third say they are interested in contributing and nearly half say they might be open to mentoring others (both up from last year).
- Those most interested in being involved include users in Latin America, APAC, and back-end and full stack developers.
- The main barriers are time and inexperience but some Node.js users don't know how to contribute, or feel the community is not welcoming.





### Words to describe Node.js

In their own words, respondents used mostly positive adjectives to describe Node.js

They particularly like that it is fast, simple, easy, yet powerful and flexible.





#### NODE.JS IMPACT & GETTING INVOLVED

# Business impact

- Users in Latin America are particularly likely to note positive impacts –
   particularly around productivity, application performance and uptime
- Node.js has helped with recruiting in the US/CA more than other regions

### **HOW NODE.JS HAS IMPACTED YOUR BUSINESS** top impacts

	US/CA	EMEA	APAC	LAT AM
Increased developer productivity	68%	66%	69%	78%
Improved developer satisfaction	64	60	60	65
Reduced development costs	60	51	61	56
Increased application performance	43	47	53	63
Increased uptime	22	23	24	40
Helped recruit developers	34	18	18	12
No impact	7	6	3	3

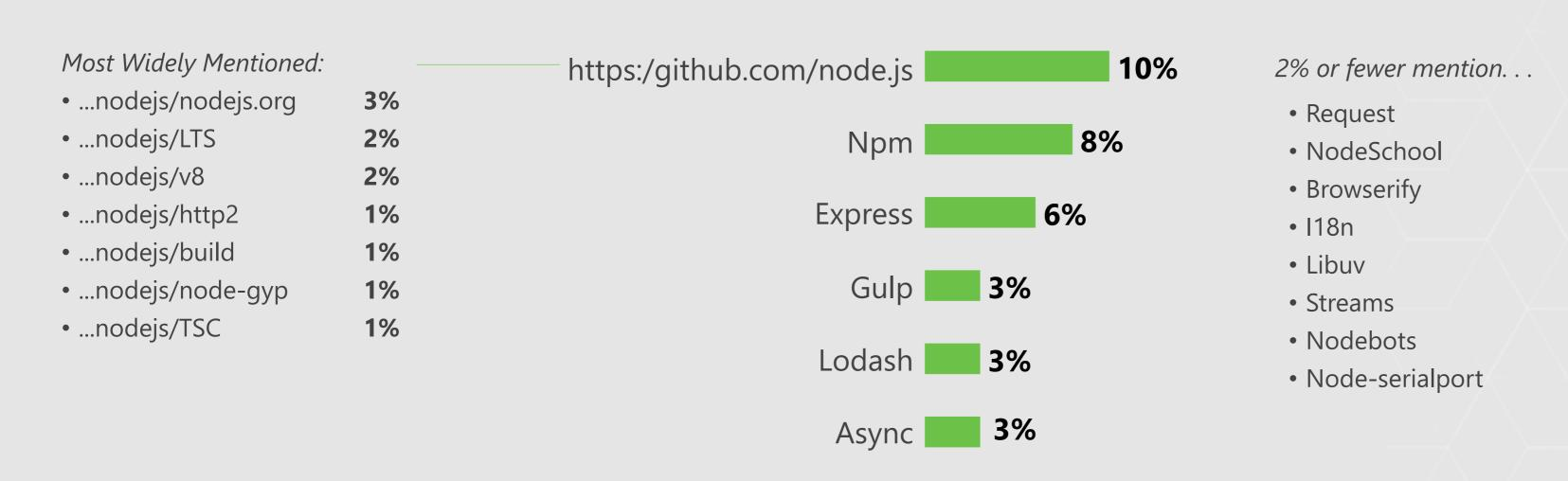


#### NODE.JS IMPACT & GETTING INVOLVED

# Groups working with

- Consistent with last year, relatively few Node.js users reports contributing to open source repositories
- Github, npm and Express are most widely contributed to

#### OPEN SOURCE REPOSITORIES / GROUPS / PROJECTS IN NODE.JS CONTRIBUTE TO





# Groups working with

• Users in Asia / Pacific region are more likely to contribute to many groups

### OPEN SOURCE REPOSITORIES / GROUPS / PROJECTS IN NODE.JS CONTRIBUTE TO

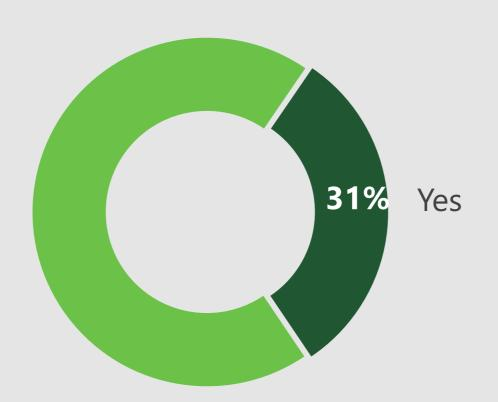
By Region	egion By Primary Development Focus							
US/CA	EMEA	APAC	LatAm		Back-End	Full Stack	Front-End	Other
400/		400/	001		10%	10%	5%	12%
12%	7%	12%	9%	https:/github.com/node.js	6	7	8	12
5	7	14	9	Npm				1 - X
4	5	11	6	Express	6	7	4	7
2	3	5	4	Gulp	3	3	4	4
2	3	6	4	Lodash	2	3	3	3
1	3	6	4	Async	3	3	1	4
1	1	4	3	Browserify	2	1	2	2



# Interest in getting involved

- Encouragingly, there has been a rise in the number of Node.js users who are interested in contributing to the project and/or mentoring others
- Those most interested in being involved include users in Latin America and APAC, and back-end and full stack developers
- While time and lack of skill are, by far, the primary barriers to contributing, some are held back because they don't know HOW to contribute





#### **INTEREST IN MENTORING OTHERS**

